ABRSM

PRACTICAL MUSIC GRADES

BOWED STRINGS

Violin Syllabus

from 2024



Qualification Specification: Practical Music Bowed Strings (Violin) from 2024

Contents

1. Introduction	3
About ABRSM	3
About this qualification specification	4
About our Practical Music qualifications	4
Regulation and UCAS points (UK)	6
Regulation (Europe)	8
Regulation (Rest of world)	8
2. Practical Grades	9
Syllabuses	9
Exam Regulations	9
Malpractice and maladministration	9
Entry requirements	10
Exam booking	10
Access (for candidates with specific needs)	10
Diversity	10
Exam content	10
In the exam	11
Special consideration	11
3. Bowed Strings Practical Grades Syllabus from 2024	12
Introducing the syllabus	12
Practical Grades: requirements and information	12
• Instruments	12
• Pieces	13
Scales and arpeggios	15
Sight-reading	22
Aural tests	22
Violin Syllabus	25
Aural test requirements	45

All the syllabus information in this document, including repertoire and scale lists, is the copyright of ABRSM. No syllabus listing may be reproduced or published without the permission of ABRSM.

^{© 2023} by The Associated Board of the Royal Schools of Music

4. Assessment, marking & infringements	53
Assessment objectives	53
Mark allocation	57
Result categories	57
Synoptic assessment	57
Awarding	57
Infringements	58
Marking criteria	58
5. After the exam	61
Results	61
Appeals and feedback	61
6. Other assessments	62
Bowed Strings Prep Test	62
Performance Grades	64
Music Theory	65
Practical Musicianship	66
ARSM	67
DipABRSM, LRSM, FRSM	68
Exam programme & running order form	69

1. Introduction

About ABRSM

At ABRSM we aim to support learners and teachers in every way we can. One way we do this is through the provision of high quality and respected music qualifications. These exams provide clear goals, reliable and consistent marking, and guidance for future learning and, with backing from four Royal Schools of Music in the UK, are valued and trusted around the world.

We offer qualifications and assessments for a range of instruments (including singing) and genres, as well as for Music Theory and Practical Musicianship. Our syllabuses are based on core musical skills – listening, performing, reading, writing, musical knowledge and understanding, and improvising. Together these skills give learners a good foundation for their musical development and a range of different musical activities.

Taking an exam is an exciting challenge with many benefits for learners and we do everything we can to make the experience positive and rewarding. We work closely with specialists, teachers and examiners to provide syllabuses of the highest quality with a wide variety of pieces and songs to choose from. We train our expert examiners to ensure that all candidates are rewarded and recognised for their musical achievements during the assessment. Using our clear, easy-to-understand marking criteria examiners can assess all candidates reliably, objectively and consistently. Finally, candidates receive a mark form containing valuable feedback, with a celebratory certificate for everyone who passes.

We hope our syllabuses inspire and support your music learning or teaching and wish you every success for your musical journey!

Our mission

Our mission is to enrich lives by inspiring musical achievement around the world. We do this in partnership with four Royal Schools of Music: Royal Academy of Music, Royal College of Music, Royal Northern College of Music and Royal Conservatoire of Scotland.

We are passionate about music, its value as an art form and the importance of music education. We believe that being involved with music gives people unique, positive experiences with lifelong benefits.

We offer face-to-face and digital exams, sheet music, recordings, apps and courses for students and teachers across the world. As a charity our donations encompass a range of grants, scholarships, awards, prizes and bursaries for organisations and individuals. All promote music education and support achievement, progression, creativity, diversity, inclusion, sustainability and leadership in music education.

Who we are

We are the Associated Board of the Royal Schools of Music (ABRSM), a company registered in England and Wales (company registration number 1926395) and a registered charity (charity registration number 292182). Our registered office is at 4 London Wall Place, London EC2Y 5AU.

Find out more at www.abrsm.org.

1. Introduction Practical Grades

About this qualification specification

What it covers

This specification provides all the relevant requirements and information teachers, candidates, parents and organisations need in order to prepare for the following qualifications in the subjects and grades covered in Section 3:

- ABRSM Entry Level Award in Practical Music (Initial Grade) (Entry 3)
- ABRSM Level 1 Award in Practical Music (Grades 1, 2 and 3)
- ABRSM Level 2 Certificate in Practical Music (Grades 4 and 5)
- ABRSM Level 3 Certificate in Practical Music (Grades 6, 7 and 8).

It also provides information on how the exams will be assessed, their learning outcomes, and regulated qualification details.

Further details, as well as administrative information about the exams, are given in ABRSM's Exam Regulations (www.abrsm.org/examregulations) which should be read before making an exam booking.

Validity of this specification

This specification is valid from 1 January 2024 until further notice.

We may update this specification from time to time, but will not make changes to the syllabus (Section 3) other than in exceptional circumstances. In such cases, advance notice of any changes will be posted on our website, as will advance notice of any planned syllabus refreshes. The latest version of this specification will be available from www.abrsm.org/exams.

About our Practical Music qualifications

Qualification objectives

Our Practical Music qualifications are designed for learners to demonstrate a combination of performance and other all-round musical skills and knowledge. Each grade is progressive and represents a new challenge for the learner, providing motivation and structure to develop and hone their musical skills.

Exams allow learners to receive formal recognition of the level of mastery they have achieved, and feedback to support their learning journey. Practical Music qualifications further allow learners to be rewarded and recognised for their skills in performing pieces as well as technique, notation, listening and musical perception.

Who the qualifications are for

These qualifications are intended for learners who are interested in developing and demonstrating their all-round musical skills. Learners may be entered at any age, but those entering for a Grade 6, 7 or 8 must fulfil the prerequisite detailed on page 10.

Every effort has been made to feature a broad range of repertoire to suit and appeal to candidates of different ages, backgrounds and interests. We are committed to providing fair access to our assessments by putting in place access arrangements and reasonable adjustments for candidates with specific needs.

Structure

Each Practical Music qualification has been carefully designed to assess all-round musical skills – technique, notation reading, listening and musical perception – as well as knowledge,

Practical Grades 1. Introduction

understanding and creativity. At all grades, these creative skills are demonstrated through playing of repertoire and by completing the supporting tests. Collectively, these skills enable candidates to progress to higher grades, further education, employment and other qualifications in the creative arts sector.

Candidates are required to play three Pieces from set repertoire lists and a selection of technical work, and to respond to an unseen Sight-reading test and a series of Aural tests. Marks for each component are differently weighted (the three Pieces are the same) and are awarded to each component individually.

Progression route

ABRSM Practical Music qualifications are available from Grade 1 to Grade 8, and in some subjects from Initial Grade. Each grade progresses from the previous in their level of demand. The syllabus in Section 3 of this specification details the grades available for individual subjects. It is not a requirement for any candidate to complete one grade before moving on to the next although there is a prerequisite for entering a Grade 6, 7 or 8 exam (see below).

Practical Music qualifications embed from the earliest grades the importance of developing a wide range of musicianship skills, including performing repertoire and technical work, and responding to previously unseen Sight-reading and Aural tests.

Practical Music candidates may, during their learning journey, wish to focus on their performance skills and progress across to our Music Performance suite of qualifications. These qualifications are designed for learners to demonstrate a combination of key performance-related skills such as instrumental technique and control, musical interpretation, communication, and delivery. Each grade is progressive and represents a new challenge for the learner, providing motivation and structure to hone and refine their performance skills. Music Performance qualifications further allow learners to be rewarded and recognised for their skills in delivering a whole performance, communicating musically over a sustained programme.

The nature of both sets of qualifications makes them an ideal platform from which to progress to ABRSM's diploma offer, beginning with the performance-only ARSM. ARSM gives candidates greater flexibility and responsibility in programme building as well as providing further opportunity to develop performance technique and interpretative skills while extending their repertoire.

Through a combination of live and written components, candidates at DipABRSM (Music Performance), and the higher LRSM and FRSM levels, demonstrate their performance, communication and research skills, as well as their musical knowledge and understanding. DipABRSM progresses to LRSM level and LRSM to FRSM. Further details of these can be found in Section 6 of this specification and at www.abrsm.org/diplomas.

Prerequisite

We believe that a thorough understanding of the elements of music is essential for a full and satisfying performance at the higher grades. Our Music Theory graded exams assess candidates on their ability to identify, use and manipulate musical symbols, to study extracts and to answer questions about the elements of music. We also offer Practical Musicianship exams where, in developing their musicianship skills, candidates gain the understanding as well as the expressive and interpretative skills needed to master the musical language of the repertoire they are learning. A pass at ABRSM Grade 5 or above is required in either Music Theory, Practical Musicianship or any Practical Music solo Jazz instrument before learners can enter for a Grade 6, 7 or 8 Practical Music or Music Performance exam.

1. Introduction Practical Grades

Regulation and UCAS points (UK)

Our regulators

ABRSM Practical Music, Music Performance and Music Theory grades, and higher-level qualifications (diplomas) are regulated in the UK by:

- Office of Qualifications and Examinations Regulation (Ofqual)
- Qualifications Wales
- Council for Curriculum, Examinations and Assessment (CCEA Regulation)

For further information, see www.abrsm.org/regulation.

The Regulated Qualifications Framework (RQF)

All our regulated qualifications can be found on the RQF. There are nine qualification levels in the framework, labelled in order of difficulty from Entry Level to Level 8. For further information, visit https://register.ofqual.gov.uk.

Entry to higher education

In the UK, ABRSM's Grades 6 to 8 in Practical Music and Music Performance can contribute towards entry into higher education through the allocation of UCAS points; the table below shows the UCAS Tariff value of these grades. For further information visit www.ucas.com.

Qualification/Level	Pass	Merit	Distinction
Grade 6	8	10	12
Grade 7	12	14	16
Grade 8	18	24	30

Regulated qualification details

Qualification titles

The table below shows the regulated titles and qualification numbers of our Practical Music qualifications. Further information can be found at https://register.ofqual.gov.uk.

Qualification Number	Qualification Title
603/6405/1	ABRSM Entry Level Award in Practical Music (Initial Grade) (Entry 3)
603/6406/3	ABRSM Level 1 Award in Practical Music (Grade 1)
603/6407/5	ABRSM Level 1 Award in Practical Music (Grade 2)
603/6408/7	ABRSM Level 1 Award in Practical Music (Grade 3)
603/6409/9	ABRSM Level 2 Certificate in Practical Music (Grade 4)
603/6410/5	ABRSM Level 2 Certificate in Practical Music (Grade 5)
603/6411/7	ABRSM Level 3 Certificate in Practical Music (Grade 6)
603/6412/9	ABRSM Level 3 Certificate in Practical Music (Grade 7)
603/6413/0	ABRSM Level 3 Certificate in Practical Music (Grade 8)

Practical Grades 1. Introduction

Qualification size

The table below describes the size of the Practical Music qualifications by showing the amount of time that a candidate would typically need to spend preparing for them:

- Under the guidance of a teacher (Guided Learning Hours);
- Under the guidance of a teacher and time spent preparing independently (Total Qualification Time);

and:

• The assigned credit value (which denotes the size of the qualification).

Level	Guided Learning Hours* (GLH)	Total Qualification Time* (TQT)	Credits
Initial Grade	8	40	4
Grade 1	12	60	6
Grade 2	18	90	9
Grade 3	18	120	12
Grade 4	24	150	15
Grade 5	24	180	18
Grade 6	36	220	22
Grade 7	48	270	27
Grade 8	54	320	32

^{*} The Guided Learning Hours and Total Qualification Time are estimates of the average amount of time that it might take a candidate to prepare for these qualifications, and should be used as guidance only; it is recognised that there will be variance dependent on each individual's level of experience and ability.

1. Introduction Practical Grades

Regulation (Europe)

The European Qualifications Framework (EQF) is an overarching framework that links the qualifications of different countries together and allows for comparison and translation. The EQF has eight levels across which qualifications can be mapped. The levels do not correspond directly with the UK's Regulated Qualifications Framework (RQF), although they are similar.

The following table shows the level of each of ABRSM's Practical Music qualifications on the RQF and the EQF.

Qualification	RQF Level	EQF Level		
Initial Grade	Entry Level (Level 3)	Level 1		
Grade 1				
Grade 2	Level 1	Level 2		
Grade 3				
Grade 4	1 1 2	112		
Grade 5	Level 2	Level 3		
Grade 6				
Grade 7	Level 3	Level 4		
Grade 8				

Regulation (Rest of world)

Information on how ABRSM exams are recognised in individual countries can be found at www. abrsm.org/regulation.

Qualification title referencing

The qualifications covered by this specification are:

- ABRSM Entry Level Award in Practical Music (Initial Grade) (Entry 3)
- ABRSM Level 1 Award in Practical Music (Grades 1, 2 and 3)
- ABRSM Level 2 Certificate in Practical Music (Grades 4 and 5)
- ABRSM Level 3 Certificate in Practical Music (Grades 6, 7 and 8).

For ease of reading, 'Practical Grade(s)' is used in place of the full qualification titles throughout the remainder of this document. Similarly, when referring to our other suite of graded performance exams, 'Performance Grade(s)' is used in place of the full qualification titles.

2. Practical Grades

Syllabuses

Syllabus validity

The Bowed Strings Practical Grades Syllabus is valid for exams from 1 January 2024 until further notice.

Syllabus amendments

Any updates to the syllabus – e.g. changes to publication details or other minor corrections or clarifications – will be posted at www.abrsm.org/syllabuscorrections.

Syllabus overlap

In the first year of any revised Practical Grades syllabus, we offer an overlap period where candidates may play specific requirements from the preceding syllabus. Information on the length of the overlap period and the requirements that it applies to is given at www.abrsm.org/overlap.

Bowed Strings candidates worldwide may play their three pieces from the 2020–2023 Bowed Strings Syllabus until 31 December 2024. All pieces must be from the same syllabus – candidates may not present a mixture from old and new syllabuses.

The next syllabus

At the time of publication of this document, the next revision of the Bowed Strings Practical Grades Syllabus has not been scheduled. Advance notice of any planned changes will be posted at www.abrsm.org/syllabusupdates.

Exam Regulations

When preparing for an exam, it is important to read ABRSM's Exam Regulations, which set out the rules for completing the exams listed in this specification. This information is available at www.abrsm.org/examregulations.

Malpractice and maladministration

We are committed to inspiring achievement in music. Our qualifications are used by thousands of people to support their music learning or teaching. Many people also use them when applying to study at further and higher education institutions. It is therefore vital that our qualifications remain a valuable and reliable measure of a candidate's skills and knowledge. We take any form of malpractice or maladministration very seriously.

- Malpractice is defined as any act that compromises or is an attempt to compromise the assessment process, the integrity of any qualification or the validity of a result or certificate. This also includes any act that damages our reputation or credibility as an awarding organisation.
- Maladministration is defined as any act that breaches the regulations through a mismanagement
 of administrative processes, particularly where such a breach could compromise the integrity
 of a qualification or assessment.

Applicants and candidates must follow the requirements set out in the relevant specification, Exam Regulations and all other ABRSM policies about the delivery of our exams. In cases where applicants or candidates have committed malpractice, a sanction or penalty may be given. Further information about our Malpractice and Maladministration Policy can be found at www.abrsm. org/policies.

2. Practical Grades Practical Grades

Entry requirements

There are nine grades of Practical Grades exams for each bowed strings instrument. Candidates may be entered for any grade at any age. They do not need to have taken any earlier grade(s) in the same instrument. To enter for a Grade 6, 7 or 8 exam, candidates must already have passed one of the following:

- ABRSM Grade 5 (or above) in Music Theory
- ABRSM Grade 5 (or above) in Practical Musicianship
- ABRSM Grade 5 in any Practical Grades solo Jazz instrument

For full details, including a list of accepted alternatives, see www.abrsm.org/prerequisite.

Exam booking

Details of exam dates, locations, fees and how to book an exam are available online at www. abrsm.org/exambooking.

Access (for candidates with specific needs)

We are committed to providing fair access to our assessments for candidates with specific needs by putting in place access arrangements and reasonable adjustments. There are a range of alternative tests and formats for Practical Grades. The Fair Access Guidelines are available at www.abrsm.org/specificneeds. Where a candidate's needs are not covered by the guidelines, each case is considered individually. Further information is available from the Access Co-ordinator (accesscoordinator@abrsm.ac.uk) or from www.abrsm.org/specificneeds.

Diversity

A number of pieces that have been included in some ABRSM syllabuses are now recognised as being problematic for a range of reasons. The most prominent of these are pieces with links to slavery, minstrel shows, or that come from other forms of entertainment that include racial prejudices and inappropriate stereotypes prevalent at that time. Many of these pieces have become part of the musical canon and global public consciousness without any real understanding or knowledge of their problematic history. As a result, they have been widely used in teaching, in publications and on exam syllabuses. These pieces are offensive and inappropriate, both when they originated and now, and are not a reflection of ABRSM's values.

As we all continue to educate ourselves in this area, we at ABRSM are becoming more aware and sensitive to these problematic associations and are committed to promoting music that reflects the values of a modern, fair and diverse society as we move forward.

ABRSM is committed to creating greater diversity, equality and inclusion in the field of music and we are actively working to achieve this across the organisation. Our Diversity Statement, and regular updates on progress, can be accessed at www.abrsm.org/diversity-statement.

Exam content

Practical Grades for Bowed Strings consist of six components – three Pieces, Scales and arpeggios, Sight-reading and Aural tests. Information on how marks are allocated is given on page 57.

Practical Grades 2. Practical Grades

In the exam

Examiners

Generally, there will be one examiner in the exam room for Practical Grades; however a second examiner may be present for training or quality assurance purposes.

Examiners may ask to look at the candidate's or accompanist's (where applicable) copy of the music before or after the performance of a piece; a separate copy is not required.

Examiners may stop the performance of a piece when they have heard enough to make a judgment.

Order of the exam

The individual Practical Grades exam components may be taken in any order, at the candidate's choice, although it is preferable for accompanied pieces/duets (where applicable) to be performed consecutively at the beginning of the exam.

Tuning: At Initial Grade to Grade 5, the teacher or accompanist may tune the candidate's instrument (or advise on tuning) before the exam begins. At Grades 6 to 8, candidates must tune their instruments themselves. Examiners are unable to help with tuning.

Seating: Double Bass candidates should provide their own stool if required. A chair/stool will be provided for cello candidates at ABRSM public venues.

Music stands: All ABRSM public venues provide a music stand, but candidates are welcome to bring their own if they prefer. The examiner will be happy to help adjust the height or position of the stand.

Instruments

ABRSM Public Venues provide an upright or grand piano. Candidates, other than pianists, must provide their own instrument (and any other equipment, e.g. footstools). Further detail on instruments is given in Section 3 of this specification.

Exam timings

The timings in the table below show the approximate length of each Practical Grades Bowed Strings exam in minutes, including the candidate's entry and exit, and time for the examiner to finish the mark form between exams. Examiners may take more or less time than the given timings.

Grade	Initial	Grade	Grades	Grades	Grade	Grade	Grade
	Grade	1	2 & 3	4 & 5	6	7	8
Time (in mins)	12	12	14	17	20	25	30

Special consideration

Special consideration is given to candidates who suffer temporary illness, injury or indisposition, or adverse circumstances at or near the time of the assessment that are beyond the candidate's control. This will not result in an adjustment to marks and will not change the assessment criteria applied by the examiner for the exam. Please refer to our Special Consideration Policy at www. abrsm.org/policies.

3. Bowed Strings Practical Grades Syllabus from 2024

Introducing the syllabus

There are new set pieces in the Bowed Strings Practical Grades Syllabus from 2024.

- The repertoire lists have been refreshed rather than fully revised and include a mixture of new and retained pieces
- There is a greater choice of repertoire than before, with extended lists featuring music by a more diverse range of composers.

The Scales and arpeggios, Sight-reading and Aural test requirements stay the same as the preceding syllabus.

Some key exam information has also been updated or clarified, including in the wider Qualification Specification.

Practical Grades: requirements and information

This syllabus is valid from 1 January 2024 until further notice.

This section provides a summary of the most important points that teachers and candidates need to know when taking ABRSM Practical Grades for Bowed Strings. Further details, as well as administrative information about the exams, are given in ABRSM's Exam Regulations (available at www.abrsm.org/examregulations) which should be read before booking an exam.

Instruments

Candidates are required to perform on acoustic instruments (electric instruments are not allowed). Any size of instrument may be used; Viola candidates may play on a violin strung as a viola. Examiners apply the marking criteria (which include the assessment of pitch, tone and musical shaping) to assess musical outcomes without reference to the specific attributes of the instrument.

Pieces

Musicians learn to play an instrument to explore and perform repertoire, which is why pieces are at the core of the exam – candidates are asked to present three at each grade. The syllabus repertoire is organised into three lists that explore different traditions and styles, dating from the Renaissance period to the present day.

Choosing one piece from each list gives candidates the opportunity to play a balanced selection and demonstrate a range of skills. In this syllabus, the pieces are broadly grouped into lists by the characteristics of the music:

- List A pieces are generally faster moving and require technical agility
- List B pieces are more lyrical and invite expressive playing
- List C pieces reflect a wide variety of musical traditions, styles and characters.

At Initial Grade to Grade 3, there are opportunities to play duets. This is an activity that often occurs in lessons for beginners and helps build a strong sense of musical awareness as well as secure rhythm and pulse.

We hope that by offering this variety in the syllabus, candidates will find inspiring music that they enjoy learning and performing.

Programme planning: Candidates must choose one piece from each of the three lists (A, B and C)*. In the exam, they should inform the examiner which pieces they are performing, and they are welcome to use the form on page 69 for this purpose.

Every effort has been made to feature a broad range of repertoire to suit and appeal to candidates of different ages, backgrounds and interests. Certain pieces may not be suitable for every candidate for technical reasons, other pieces may not be suitable because of wider context (historical, cultural, subject matter, lyrics if an arrangement of a song, etc.). Pieces should be carefully considered for their appropriateness to each individual, which may need consultation between teachers and parents/carers. Teachers and parents/carers should also exercise caution when allowing younger candidates to research pieces online: www.nspcc.org.uk/onlinesafety.

The repertoire lists are the same as for ABRSM Performance Grades. Candidates intending on taking both qualifications at the same grade may find their musical development benefits from preparing different pieces for each.

Accompaniment: A live piano or string (where the option is listed) accompaniment is required for all pieces, except those which are published as studies or unaccompanied works (these are marked **SOLO** in the syllabus list).

At Initial Grade to Grade 3, candidates may perform some or all of their pieces with a string accompaniment. Pieces that are published as duets (or with string accompaniment only) are marked **DUET** in the syllabus list. Candidates must play the upper part unless the syllabus specifies otherwise. Pieces that are published with piano and string accompaniment options are marked **DUET/PIANO** in the syllabus list, and may be performed with either accompaniment in the exam.

Candidates must provide their own accompanist(s), who can only be in the exam room while accompanying. The candidate's teacher may accompany (examiners will not). If necessary, an accompanist may simplify any part of the accompaniment, as long as the result is musical. Recorded accompaniments are not allowed.

Exam music & editions: Wherever the syllabus includes an arrangement or transcription (appearing as 'arr.' or 'trans.' in the repertoire lists), the edition listed in the syllabus must be used. For all other pieces, editions are listed for guidance only and candidates may use any edition of their choice. This includes editions that are downloaded. Information on sourcing exam music is given on page 14.

Interpreting the score: Printed editorial suggestions such as fingering, bowing, metronome marks, realisation of ornaments, etc. do not need to be strictly observed. Whether the piece contains musical indications or not, candidates are encouraged to interpret the score in a musical and stylistic way. Examiners' marking will be determined by how control of pitch, time, tone, shape and performance contributes to the overall musical outcome.

Vibrato: The use and control of vibrato, and its effect on tone and shape, will be taken into account by examiners, who will be assessing the overall musical outcome. Pieces that are heavily reliant on vibrato for their full musical effect tend not to appear in the syllabus before around Grade 5.

Repeats: Unless the syllabus specifies differently, all da capo and dal segno indications must be followed but other repeats (including first-time bars) should not be played unless they are very short (i.e. a few bars).

Ossias: Where an ossia (alternative musical line or note) occurs in the music, candidates may choose either option unless the repertoire list specifies differently.

Cadenzas & tuttis: Cadenzas should not be played unless the syllabus specifies differently. Accompanists should cut lengthy orchestral tutti sections.

Performing from memory: Candidates may perform any of their pieces from memory; if doing so, they must make sure that a copy of the music is available for the examiner to refer to. No extra marks are directly awarded for playing from memory.

Page-turns: Examiners will be understanding if a page-turn causes a lack of continuity during a piece, and this will not affect the marking. Candidates (and accompanists) may use an extra copy of the music or a photocopy of a section of the piece (but see 'Photocopies' below) to help with page-turns. Candidates and accompanists at Grades 6 to 8 may bring a page-turner to the exam if there is no solution to a particularly awkward page-turn (prior permission is not required; the turner may be the candidate's teacher). Examiners are unable to help with page-turning.

Photocopies & downloads: Performing from unauthorised photocopies (or other kinds of copies) or illegal downloads of copyright music is not allowed. In the UK, copies may be used in certain limited circumstances – for full details, see the MPA's *Code of Fair Practice* at www.mpaonline. org.uk/mpa-guidelines. In all other cases, application should be made to the copyright holder before any copy is made, and evidence of permission should be brought to the exam.

Candidates and Applicants are expected to act within the law with regard to copyright. ABRSM may withhold the exam result where we have evidence of an illegal copy (or copies) being used.

Sourcing exam music: Exam music is available from music retailers and online, including at the ABRSM music shop: www.abrsm.org/shop. Every effort has been made to make sure that the publications listed will be available for the duration of the syllabus. We advise candidates to get their music well before the exam in case items are not kept in stock by retailers. Non-exam related questions about the music (e.g. editorial, availability) should be addressed to the relevant publisher: contact details are listed at www.abrsm.org/publishers.

Scales and arpeggios

Playing scales and arpeggios is important for building strong technical skills such as reliable finger movement, hand position, co-ordination and fingerboard fluency. It also helps to develop pitch and interval awareness, familiarity with keys and their related patterns, and control of tone. This leads to greater confidence and security when sight-reading, learning new pieces and performing – from a score or from memory, as a solo musician or with others.

Memory: All requirements must be played from memory.

Range: All requirements must be played from the lowest possible tonic/starting note unless the syllabus specifies differently. They must ascend and descend according to the specified range (and pattern).

Rhythm: For most major and minor scales (and double-stop scales in parallel sixths/octaves) candidates may choose between two rhythm patterns: even notes *or* long tonic. The scale to a fifth (Initial Grade) must be played in even notes.

Patterns: Arpeggios and dominant sevenths are required in root position only. All dominant sevenths must finish by resolving on the tonic. Examples of scale/arpeggio etc. patterns found in this syllabus are given on pages 16–17. Fully notated versions of the requirements are published by ABRSM.

Fingering: Candidates may use any fingering that produces a successful musical outcome.

Speed: Bowing will generally dictate the tempi of slurred scales and arpeggios. Separately-bowed requirements should be played briskly, using no more than half the bow length. The speeds on pages 18–21 are given as a general guide.

In the exam: Initial Grade candidates must play all three requirements when asked for their scales. The examiner will prompt the keys/ranges where necessary.

At Grades 1 to 8, examiners will usually ask for at least one of each scale/arpeggio (etc.) type. They will ask for majors followed by minors within each type, and also ask to hear a balance of the separately-bowed and slurred requirements. When asking for requirements, examiners will specify:

- the key* (including minor form harmonic or melodic in the Grades 6 to 8 scales) or the starting note
- separate bows *or* slurred (except for where the requirements are to be prepared with separate bows *only* e.g. Grade 1 arpeggios).
- * Where keys at Grades 6 to 8 are listed enharmonically Db/C# and Ab/G# the examiner will use the flat spelling when asking for major keys and the sharp spelling for minor keys.


Supporting publications: Books of the requirements are published by ABRSM. Purchasing these books is not a requirement.

Scale and arpeggio patterns

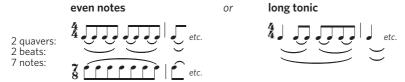
The examples below clarify patterns and ranges found in this syllabus. The full requirements for each instrument and grade are listed on the relevant syllabus pages. See also page 15.

Rhythm patterns for scales

For major scales (all grades) and minor scales (Grades 1 to 8), candidates may choose between two rhythm patterns: even notes *or* long tonic. (Chromatic scales must always be played with even notes.)

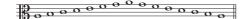


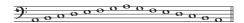
Slurring patterns for scales



Natural minor scale







Scale to a fifth



Dominant seventh (resolving on tonic)




Double-stop scales

In broken steps




Double-stop scales (cont.)

In parallel



Patterns for Double Bass only

Scales to a sixth



Arpeggios to a twelfth



Scale in broken thirds



Scale in running thirds



Scale and arpeggio speeds

VIOLIN	Grade/Speed *									
	pattern	Initial	1	2	3	4	5	6	7	8
Scales	or	J = 46	J = 52	J = 58	J = 63	J = 69	J =80	J = 92	J = 104	J = 120
Arpeggios	JT.) = 104) = 116	J. = 40	J. = 42	J. = 44	J. = 46	J. = 48	J. = 50
Chromatic scales	.m/m/] = 63	J = 69	J =80	J. = 60) = 104) = 120
Dom. & Dim. 7ths*	,,,,,					J = 63	J = 66	J = 69	J = 72	J = 76
Double-stop scales (in broken steps)	ل لم لم							J = 92	J = 104	J = 120
Double-stop scales (in parallel)	or									J = 72

^{*} Dim 7ths from Grade 5

VIOLA	Grade/Speed *									
	pattern	Initial	1	2	3	4	5	6	7	8
Scales	or	J = 42	J = 48] = 54	J = 58	J = 63	J = 72	J = 84	J = 96] = 112
Arpeggios	л) = 96) = 108	♪ = 112	♪ = 116	J. = 40	J. = 42	J. = 44	J. = 46
Chromatic scales	//] = 58	J = 63	J = 72	J. = 56) = 96) = 112
Dom. & Dim. 7ths*	,,,,,					J = 58	J = 60	J = 63	J = 66	J = 69
Double-stop scales (in broken steps)	ل لم ل							J = 84	J = 96	J = 112
Double-stop scales (in parallel)	or or									J = 66

^{*} Dim 7ths from Grade 5

CELLO	Grade/Speed *									
	pattern	Initial	1	2	3	4	5	6	7	8
Scales	or) = 76	J = 44	J = 50	J = 54	J = 58] = 63	J = 72	J = 84	J = 100
Arpeggios	ர		♪ = 88) = 100) = 104) = 108	♪ = 112) = 116	J. = 40	J. = 42
Chromatic scales	//] = 54] = 58] = 63	J. = 48) = 84) = 100
Dom. & Dim. 7ths*	,,,,,					J = 54	J = 56	J = 58	J = 60	J = 63
Double-stop scales (in broken steps)	ل لم لم							J = 72	J = 84	J = 100
Double-stop scales (in parallel)	or									J = 60

^{*} Dim 7ths from Grade 5

DOUBLE BASS		Grade/Speed *									
	pattern	Initial	1	2	3	4	5	6	7	8	
Scales	or) = 76	J = 40	J = 42] = 44	J = 46	J = 50	J = 56	J = 63	J = 76	
Arpeggios	J]]/J]		J = 40	J = 42	J = 44) = 92) = 100) = 104) = 108	♪ = 112	
Chromatic scales	J]/J]				√ = 88) = 92) = 100] = 56	J. = 42	J. = 50	
Dom. & Dim. 7ths*	,,,,,					J = 46] = 50] = 52] = 54	J = 56	
Scale in broken and running thirds ◆	ال ۱۳۰۸							J = 56		J. = 50	
Double-stop scales (in broken steps)	ل لم لم								J = 84	J = 100	

^{*} Dim 7ths from Grade 5

[◆] Scale in broken thirds (Grade 6) and in running thirds (Grade 8)

Sight-reading

Sight-reading is a valuable skill with many benefits. Learning to sight-read helps to develop quick recognition of keys, tonality and common rhythm patterns. Strong sight-reading skills make learning new pieces quicker and easier, and also help when making music with others, so that playing in an ensemble becomes more rewarding and enjoyable.

About the test: Candidates will be asked to play a short unaccompanied piece of music that they have not seen before. They will be given half a minute to look through and, if they wish, try out all or any part of the test before they are asked to play it for assessment.

Parameters: The table on page 23 shows the elements that are introduced at each grade.

Fingering: Any fingering shown on the test is for guidance only. Candidates are welcome to use any fingering that produces a successful musical outcome.

Supporting publications: For practice purposes, sample sight-reading tests are published by ABRSM. Purchasing these books is not a requirement.

Blind or partially-sighted candidates: Blind or partially-sighted candidates may choose an alternative test (Braille memory *or* Aural repetition) in place of the standard test, if requested at the time of booking the exam. Further information is available at www.abrsm.org/specificneeds.

Aural tests

Listening lies at the heart of music-making and the ability to hear how music works helps with all aspects of musical development. Aural skills help with gauging the sound and balance of playing, keeping in time and playing with a sense of rhythm and pulse. These skills also help to develop a sense of pitch, musical memory and the ability to spot mistakes.

About the test: Full details of the Aural tests are given on pages 45–52.

Supporting publications: For practice purposes, sample Aural tests are published by ABRSM. Examples of the tests are given in *Specimen Aural Tests* and *Aural Training in Practice*. Purchasing these books is not a requirement.

Deaf or hearing-impaired candidates: Deaf or hearing-impaired candidates may choose alternative tests in place of the standard tests, if requested at the time of booking the exam. Further information, including the syllabus for the alternative tests, is available at www.abrsm.org/specificneeds.

Sight-reading parameters

The tables on pages 23–24 show the elements that are introduced at each grade. These parameters are presented cumulatively, i.e. once introduced they apply for all later grades (gradually progressing in difficulty). See also page 22.

	Length (bars)	Time	Other features that may be included
Initial	4	4/4	 1st position J and J note values; ∤ rests notes separately bowed
	6	2/4	notes separately bowedmf
Grade 1	4	3/4	 J and JJJ note values f and p Double Bass: 1st or half position, at candidate's choice
Grade 2	8		 J.; = rests simple two-note slurs mp; cresc. and dim. hairpins Double Bass: 1st position only
Grade 3			 accidentals (within minor keys) J. and J. ; simple semiquaver patterns; rests tied notes staccato; pizzicato (at end) Double Bass: half or 1st position, at examiner's choice
Grade 4	c. 8	6/8	 shifts between: Violin & Viola: 1st and 3rd positions Cello: 1st and 4th positions Double Bass: half, 1st and 3rd positions (no more than two positions per test) chromatic notes anacrusis hooked bowing tenuto, accents pause sign pp and ff
Grade 5	c. 8-16		 shifts as required to cover range simple syncopation changes between arco and pizzicato slowing of tempo (at end) Violin, Viola & Cello: simple chords (at end)
Grade 6	c. 12-16	9/8 5/8 5/4	 triplet patterns slowing of tempo followed by a tempo Viola: treble clef Double Bass: simple chords (at end)
Grade 7	c. 16-20	7/8 7/4	Violin & Viola: left-hand pizzicatoCello & Double Bass: tenor clef
Grade 8	c. 16-24	12/8	 acceleration of tempo simple ornaments Violin: 8va sign Cello: left-hand pizzicato Cello & Double Bass: treble clef

KEYS MAJORS minors *	Violin	Viola	Cello	Double Bass ◆
Initial Grade	D, A	G, D	G, D	G, D
Grade 1	-	_	_	G, D or F, B♭◊
Grade 2	G e	C	C a	C, G, D a
Grade 3	C, F, Bb a, d, g	F, Bb, Eb d, g, c	A, F, B♭ d, g	F, B♭ b
Grade 4	ЕЬ	А	Е) С	A e, d
Grade 5	E, A♭ b, c	E, Ab e, f#	е	g
Grade 6	c#	f	_	E♭ c
Grade 7	f#	b, c#	E, A♭ b, f	E f#
Grade 8	B, D♭ f	В, D♭	f#	Ab f

RANGES §	Violin	Viola	Cello	Double Bass
Initial Grade	d'-g', a'-d"	g-c', d'-g'	G-c, d-g	g-b, d-f#
Grade 1	d'-a"	g-d"	G-d'	d-b or F-f ◊
Grade 2	g-a"	c-d"	C-d'	E-b
Grade 3	g-b"	c-e"	C-d'	E-b
Grade 4	g-d‴	c-g"	C-g'	E-d'
Grade 5	g-e‴	c-a"	C-a'	E-e'
Grade 6	g-e‴	c-a"	C-a'	E-g'
Grade 7	g-g‴	c-b"	C-b♭′	E-a'
Grade 8	g-a‴	C-C'''	C-d"	E-c"

- * Minors natural form at Grade 2, any form from Grade 3
- Keys cumulative from Grade 2
- ♦ 1st or half position, at candidate's choice
- § Ranges are presented using the Helmholtz system, i.e.:



Violin

INITIAL GRADE

THREE PIECES: one chosen by the candidate from each of the three Lists, **A**, **B** and **C**; for further details see pages 13–14

		COMPOSER	PIECE / WORK / ARRANGER	PUBLICATION (PUBLISHER)
A	1	Lloyd Coleman	Нарру Нірро Нор	Violin Exam Pack from 2024, Initial Grade (ABRSM)
	2	Trad. English	The Old Woman and the Pedlar, arr. Bullard	Violin Exam Pack from 2024, Initial Grade (ABRSM)
	3	Trad. Welsh	Pwt ar y Bys, arr. Gritton	Violin Exam Pack from 2024, Initial Grade (ABRSM)
	4	Katherine & Hugh Colledge	Knickerbocker Glory (No.10 from Waggon Wheels)	Katherine & Hugh Colledge: Waggon Wheels for Violin (Boosey & Hawkes)
	5	Cutter	Little March, arr. K. & C. Sassmannshaus ending at b. 20 DUET/PIANO	Violin Recital Album, Vol. 1 (Bärenreiter)
	6	Stanley Fletcher	Sweet Eyed Sue (No. 9 from New Tunes for Strings, Book 1) with repeat using bowing variation 1 DUET/PIANO	Stanley Fletcher: New Tunes for Strings, Violin Book 1 (Boosey & Hawkes) ⊕
	7	Trad.	Big Ben, arr. Davey, Hussey & Sebba	Abracadabra Violin (Third Edition) (Collins Music) ⊕
	8	Trad.	Secret Agents, arr. Davey, Hussey & Sebba with repeat DUET/PIANO	Abracadabra Violin (Third Edition) (Collins Music) ⊕
	9	Trad.	Go Tell Aunt Rhody, arr. Suzuki DUET/PIANO	Suzuki Violin School, Vol. 1 (Alfred) ⊕
	10	Wohlfart	Polka, arr. Nelson	Piece by Piece 1 for Violin (Boosey & Hawkes)
	11	S. Nelson	Marzipan March (Theme)	The Essential String Method, Violin Book 2 (Boosey & Hawkes) ⊕
	12	Vivaldi	Autumn (from <i>The Four Seasons</i>), arr. K. & D. Blackwell DUET/PIANO	Violin Mix 1 (ABRSM)
	13	Mark Wilson & Paul Wood	Oh, What a Day!	No. 38 from Mark Wilson & Paul Wood: Stringtastic Beginners for Violin (Faber) ⊕
В	1	Althea Talbot-Howard	The Knights' Pavane	Violin Exam Pack from 2024, Initial Grade (ABRSM)
	2	Bob Dylan	Blowin' in the Wind, arr. Iles	Violin Exam Pack from 2024, Initial Grade (ABRSM)
	3	Trad. French	Au clair de la lune, arr. Bullard	Violin Exam Pack from 2024, Initial Grade (ABRSM)
	4	Kathy & David Blackwell	Peace Garden* DUET/PIANO	Fiddle Time Joggers (OUP) ⊕
	5	Trad. American	The Mocking Bird, arr. K. & D. Blackwell DUET/PIANO	Fiddle Time Joggers (OUP) ⊕
	6	Thomas Gregory	Footprints in the Snow	Vamoosh Violin, Book 1 (Vamoosh) ⊕
	7	Huws Jones	Gone for Good (No.12 from Ten O'Clock Rock)	Huws Jones: Ten O'Clock Rock for Violin (Boosey & Hawkes) ⊕
	8	S. Nelson	I am a River	The Essential String Method, Violin Book 2 (Boosey & Hawkes) ⊛
	9	S. Nelson	Over the Moon	Piece by Piece 1 for Violin (Boosey & Hawkes)
	10	S. Nelson	Swingalong 'E' version DUET/PIANO	P.16 from Tetratunes for Violin (Boosey & Hawkes) ⊕
	11	Thomas Gregory	Rolling Hills	Vamoosh Violin, Book 1 (Vamoosh) ⊕
	12	Mark Wilson & Paul Wood	Music for a Rainy Day	No. 27 from Mark Wilson & Paul Wood: Stringtastic Beginners for Violin (Faber) ⊕
	13	David Woodcock	Sad Sandy	Easy Tunes for Tamariki for Violin (Wellington Branch IRMTNZ)
C	1	Nancy Litten	Crunch Time	Violin Exam Pack from 2024, Initial Grade (ABRSM)
	2	Christopher Norton	Grizzly Bear (No. 5 from The Microjazz Violin Collection 1)	Violin Exam Pack from 2024, Initial Grade (ABRSM)
	3	Trad. German	Kuckuck, Kuckuck, ruft's aus dem Wald, arr. Blackwell	Violin Exam Pack from 2024, Initial Grade (ABRSM)

[⊕] Accompaniment(s) published separately, see www.abrsm.org/syllabusclarifications

^{*} Previously named 'Chinese Garden'

COMPOSER	PIECE / WORK / ARRANGER	PUBLICATION (PUBLISHER)
4 Kathy & David Blackwell	Rhythm Fever DUET/PIANO	Fiddle Time Joggers (OUP) ⊕
5 Thomas Gregory	Walk on Mars! slides optional; with DC, as in accomp.	Vamoosh Violin, Book 1 (Vamoosh) ⊕
6 Anita Hewitt-Jones & Caroline Lumsden	Have a Cup of Tea (from Bread and Butter Pudding)	Lumsden & Hewitt-Jones: Bread and Butter Pudding (Musicland)
7 Huws Jones	Ten O'Clock Rock (No. 9 from Ten O'Clock Rock)	Huws Jones: Ten O'Clock Rock for Violin (Boosey & Hawkes) ⊕
8 Caroline Lumsden & Pam Wedgwood	Jungle Footprints (from Jackaroo) scream optional	Lumsden & Wedgwood: Jackaroo for Violin (Faber)
9 Trad. German	Pit a Pat Rain, arr. K. & C. Sassmannshaus DUET/PIANO	Violin Recital Album, Vol. 1 (Bärenreiter)
10 Peter Wilson	Bow Rock (No. 4 from Stringpops 1)	Wilson & Ranger: Stringpops 1 for Violin (Faber) ⊕
11 Ross Carey	In May	Easy Tunes for Tamariki for Violin (Wellington Branch IRMTNZ)
12 Jessica O'Leary	Witches' Waltz DUET/PIANO	Flexi Violin, Book 1 (Faber)
13 Trad. American	Let us chase the squirrel, arr. K. & D. Blackwell	Violin Mix 1 (ABRSM)

SCALES: from memory; for further details (including examples) see pages 15, 16–17 & 18

	RANGE	REQUIREMENTS
SCALES		
D, A majors starting on open strings	1 oct.	separate bows; even notes or long tonic, at candidate's choice
E minor starting on bottom E	a 5th	separate bows; even notes

SIGHT-READING: a short piece of previously unseen music; for further details see pages 22 & 23-24 **AURAL TESTS:** administered by the examiner from the piano; for further details see pages 45 & 46

Practical Grades Violin from 2024

GRADE 1

THREE PIECES: one chosen by the candidate from each of the three Lists, $\bf A$, $\bf B$ and $\bf C$; for further details see pages 13–14

		COMPOSER	PIECE / WORK / ARRANGER	PUBLICATION (PUBLISHER)
A	1	Sancho	The Sword Knott (from Minuets, Cotillons and Country Dances)	Violin Exam Pieces from 2024, Grade 1 (ABRSM)
	2	J. S. Bach	Mer hahn en neue Oberkeet, arr. Salter	Violin Exam Pieces from 2024, Grade 1 (ABRSM)
	3	Trad. Irish	The Wind that Shakes the Barley, arr. Litten	Violin Exam Pieces from 2024, Grade 1 (ABRSM)
	4	Arbeau	Mattachins, arr. Huws Jones	Encore Violin, Book 1 (ABRSM)
	5	Kathy & David Blackwell	Patrick's Reel DUET/PIANO	Fiddle Time Joggers (OUP) ⊕
	6	Carse	Minuet (from The Fiddler's Nursery)	Carse: The Fiddler's Nursery for Violin (Stainer & Bell)
	7	Thomas Gregory	Sinfonia DUET/PIANO	Vamoosh Violin, Book 1.5 (Vamoosh) ⊕
	8	Purcell	Rigadoon, arr. Nelson with repeat	Piece by Piece 1 for Violin (Boosey & Hawkes)
	9	Suzuki	Andantino DUET/PIANO	Suzuki Violin School, Vol. 1 (Alfred) ⊕
	10	Trad. Irish	John Ryan's Polka, arr. Huws Jones DUET/PIANO	Violin Star 2 (ABRSM) ⊕
	11	Chevalier de Saint-Georges	Chevalier's Rondeau (from String Quartet, Op.1 No.3), arr. K. & D. Blackwell DUET/PIANO	Violin Mix 1 (ABRSM)
	12	Eve Hungerford	An Old World Minuet	Violin Music By Women, A Graded Anthology, Vol. 1 Beginning (Sleepy Puppy Press)
	13	Trad. Indonesian	Rasa Sayang, arr. Harris & O'Leary DUET/PIANO	Flexi Violin, Book 1 (Faber)
В	1	B. Shore	Moonrise (No.1 from A Fairy Ring)	Violin Exam Pieces from 2024, Grade 1 (ABRSM)
	2	Trad. Scottish	An Coineachan, arr. Bullard	Violin Exam Pieces from 2024, Grade 1 (ABRSM)
	3	Trad. Yiddish	Tumbalalaika, arr. Gritton	Violin Exam Pieces from 2024, Grade 1 (ABRSM)
	4	Kathy & David Blackwell	Rocking Horse DUET/PIANO	Fiddle Time Joggers (OUP) ⊕
	5	Katherine & Hugh Colledge	Full Moon (No. 22 from Waggon Wheels)	Katherine & Hugh Colledge: Waggon Wheels for Violin (Boosey & Hawkes)
	6	Lehár	Waltz (from <i>The Merry Widow</i>), arr. Huws Jones	Going Solo for Violin (Faber) or The Best of Grade 1 Violin (Faber)
	7	Rodgers & Hammerstein	Edelweiss (from The Sound of Music), arr. Davey, Hussey & Sebba $$\tt DUET/PIANO$$	Abracadabra Violin (Third Edition) (Collins Music) ⊕
	8	Schubert	Cradle Song, arr. Nelson DUET	Tunes You Know 1 for Violin Duet (Boosey & Hawkes)
	9	Trad.	The Leaving of Liverpool, arr. Huws Jones violin melody DUET/PIANO	The Seafaring Fiddler (Boosey & Hawkes)
	10	Trad. English	A North Country Lass, arr. Huws Jones DUET/PIANO	Violin Star 2 (ABRSM) ⊕
	11	Carse	Song Without Words	Carse: First String Tunes (Stainer & Bell)
	12	A. Mendelssohn	Cavatine	I Love My Violon (Leduc)
	13	Sitt	First Solo, arr. Harris & O'Leary DUET/PIANO	Flexi Violin, Book 1 (Faber)
C	1	Barbera, Hanna & Curtin	The Flintstones, arr. lles	Violin Exam Pieces from 2024, Grade 1 (ABRSM)
	2	Peter Martin	Hoe Down (from Little Suite No. 3)	Violin Exam Pieces from 2024, Grade 1 (ABRSM)
	3	Trad. Zulu	Siyahamba, arr. Iles	Violin Exam Pieces from 2024, Grade 1 (ABRSM)
	4	Klaus Badelt & Hans Zimmer	He's a Pirate (from Pirates of the Caribbean: The Curse of the Black Pearl), arr. Galliford & Neuburg with repeat; ending 1st beat of b. 22	Top Hits from TV, Movies & Musicals for Violin (Alfred) ●
	5	Thomas Gregory	Fiery Fiddler with repeats	Vamoosh Violin, Book 1 (Vamoosh) ⊕

[⊕] Accompaniment(s) published separately, see www.abrsm.org/syllabusclarifications

Accompaniment printable from companion CD

Violin from 2024 Grade 1 Practical Grades

	COMPOSER	PIECE / WORK / ARRANGER	PUBLICATION (PUBLISHER)
6	Huws Jones	Sharks	Going Solo for Violin (Faber) <i>or</i> The Best of Grade 1 Violin (Faber)
7	Trad. Chinese	Jasmine Flower (No. 4), arr. O'Leary solo	No. 4 from 80 Graded Studies for Violin, Book 1 (Faber)
8	Trad. Czech	Rocking, arr. Nelson DUET	Tunes You Know 1 for Violin Duet (Boosey & Hawkes)
9	Judith Bell	Minor Groove	Easy Tunes for Tamariki for Violin (Wellington Branch IRMTNZ)
10	Mary Cohen	Gliding Along at the Octopus Ball (No. 9 from Superstudies for Violin, Book 1) solo	Mary Cohen: Superstudies for Violin, Book 1 (Faber)
11	Flanders & Swann	The Hippopotamus, arr. K. & D. Blackwell	Violin Mix 2 (ABRSM)
12	R. & R. Sherman	Supercalifragilisticexpialidocious (from <i>Mary Poppins</i>), arr. K. & D. Blackwell	Violin Mix 1 (ABRSM)
13	Trad. American	Casey Jones, arr. Huws Jones	Violin Star 2 (ABRSM) ⊕

SCALES AND ARPEGGIOS: from memory; for further details (including examples) see pages 15, 16–17 & 18

	RANGE	REQUIREMENTS
SCALES		
D, A majors starting on open strings	1 oct.	separate bows or slurred (2 quavers to a bow), at
E natural minor	TOCL.	examiner's choice;
G major	2 oct.	even notes or long tonic, at candidate's choice
ARPEGGIOS		
D, A majors starting on open strings	1 +	
E minor	1 oct.	separate bows; even notes
G major	2 oct.	evennotes

SIGHT-READING: a short piece of previously unseen music; for further details see pages 22 & 23-24

AURAL TESTS: administered by the examiner from the piano; for further details see pages 45 & 46

Practical Grades Violin from 2024

GRADE 2

THREE PIECES: one chosen by the candidate from each of the three Lists, $\bf A$, $\bf B$ and $\bf C$; for further details see pages 13–14

		COMPOSER	PIECE / WORK / ARRANGER	PUBLICATION (PUBLISHER)
A	1	T. Anderson	Da Rod to Moreview (from <i>The Tom Anderson Collection, Vol.</i> 1) SOLO	Violin Exam Pieces from 2024, Grade 2 (ABRSM)
	2	F. Couperin	Gavotte (from Les Nations, Premier ordre ('La Françoise'), arr. Salter with first repeat	Violin Exam Pieces from 2024, Grade 2 (ABRSM)
	3	Beethoven	Écossaise in G, WoO 23, arr. Salter	Violin Exam Pieces from 2024, Grade 2 (ABRSM)
	4	J. S. Bach	Musette, arr. Suzuki	Suzuki Violin School, Vol. 2 (Alfred) ⊕
	5	Boismortier	Rigaudon, arr. Mohrs DUET	Duets for Fun: Violins (Schott)
	6	Finger	Air, arr. Mohrs trill optional	My First Concert for Violin (Schott)
	7	Haydn	Minuet and Trio, arr. Nelson without DC	Piece by Piece 1 for Violin (Boosey & Hawkes)
	8	G. B. Martini	Gavotte, arr. de Keyser & Waterman	The Best of Grade 2 Violin (Faber) or The Young Violinist's Repertoire, Book 1 (Faber)
	9	Trad. Irish	Red-Haired Boy, arr. Huws Jones violin melody DUET/PIANO	The Fiddler Playalong Violin Collection 2 (Boosey & Hawkes) or Jigs, Reels & Hornpipe (Boosey & Hawkes)
	10	Trad. Scottish	Soldier's Joy, arr. Nelson DUET	Tunes You Know 2 for Violin Duet (Boosey & Hawkes)
	11	Chevalier de Saint-Georges	Rondeau Theme (from Sonata for Flute and Harp), arr. K. & D. Blackwell	Violin Mix 2 (ABRSM)
	12	Komorowski	Study in A (from 38 Etudes for Violin), arr. Dezaire	Selected Studies 1 (De Haske Hal Leonard)
	13	Mozart	Papageno's Song (from <i>The Magic Flute</i>), arr. Spearing & Cohen	Rondo Theme/Papageno's Song (from Superstart Violin Level 2) (Faber) ⊖
В	1	Rodgers & Hammerstein	Climb Ev'ry Mountain (from <i>The Sound of Music</i>), arr. lles	Violin Exam Pieces from 2024, Grade 2 (ABRSM)
	2	L. Cohen	Hallelujah, arr. lles	Violin Exam Pieces from 2024, Grade 2 (ABRSM)
	3	Shruthi Rajasekar	Lake of Ice	Violin Exam Pieces from 2024, Grade 2 (ABRSM)
	4	Katherine & Hugh Colledge	Weeping Willow (No.10 from Fast Forward)	Katherine & Hugh Colledge: Fast Forward for Violin (Boosey & Hawkes)
	5	Edward Jones	Glwysen, arr. Huws Jones violin melody DUET/PIANO	The Fiddler Playalong Violin Collection 2 (Boosey & Hawkes) or The Celtic Fiddler (Boosey & Hawkes)
	6	Mozart	Theme (from Sonata in A, K. 331, 1st movt), arr. Gazda & Clark grace notes optional DUET	Compatible Duets for Strings, Vol. 2: Violin (Carl Fischer)
	7	Offenbach	Barcarolle (from The Tales of Hoffmann), arr. Gregory with repeats	Vamoosh Violin, Book 2 (Vamoosh) ⊕
	8	Tchaikovsky	Waltz (from The Sleeping Beauty), arr. Cohen	Superpieces (Faber) or The Best of Grade 2 Violin (Faber)
	9	Trad. North American	Simple Gifts, arr. Waterfield & Beach	The Best of Grade 2 Violin (Faber) or O Shenandoah! for Violin (Faber)
	10	Trad.	Greensleeves, arr. Nelson DUET	Tunes You Know 1 for Violin Duet (Boosey & Hawkes)
	11	Bacewicz	Lullaby	Bacewicz: Easy Pieces, Book 1 (PWM)
	12	Trad. Hungarian	Through My Window, arr. Kraemer	The Best of Grade 2 Violin (Faber)
	13	Trott	Espressivo, arr. Cooper DUET	No. 26 from Trott: Easy and Progressive Violin Duets (Sleepy Puppy Press)
C	1	Carse	Little Dance (No.12 from First String Tunes)	Violin Exam Pieces from 2024, Grade 2 (ABRSM)
	2	Craig Utting	Black Cat Rag	Violin Exam Pieces from 2024, Grade 2 (ABRSM)
	3	Trad. Jiangsu	Lady Meng Jiang, arr. Stock SOLO	Violin Exam Pieces from 2024, Grade 2 (ABRSM)

[⊕] Accompaniment(s) published separately, see www.abrsm.org/syllabusclarifications

O Digital only edition, available from publisher's website

Violin from 2024 Grade 2 Practical Grades

CO	MPOSER	PIECE / WORK / ARRANGER	PUBLICATION (PUBLISHER)
4 Arl Ha		We're off to see the wizard (from <i>The Wizard of Oz</i>), arr. Davey, Hussey & Sebba DUET/PIANO	Abracadabra Violin (Third Edition) (Collins Music) ⊕
Bar	rtók	Play Song (No. 9 from 44 Duos) DUET	Bartók: 44 Duos for Two Violins, Vol. 1 (Universal)
	thy & David ickwell	Jacob's Dance DUET/PIANO	Fiddle Time Sprinters (OUP) ⊕
	omas egory	Smooth Operator	Vamoosh Violin, Book 2 (Vamoosh) ⊕
Fer Sei		Gypsy Dance ending at b. 47 DUET/PIANO	Violin Recital Album, Vol. 2 (Bärenreiter)
Tra	ıd.	Jack Tar, arr. Huws Jones violin melody DUET/PIANO	The Seafaring Fiddler (Boosey & Hawkes)
0 Par	m	Siberian Galop	The Best of Grade 2 Violin (Faber) or
We	edgwood		Up-Grade! Violin Grades 1-2 (Faber)
Am	rican- nerican iritual	I want to be ready, arr. K. & D. Blackwell	Violin Mix 2 (ABRSM)
2 Sté Por	éphanie ns	Toulouse Tango (from Carnet de voyage)	I Love My Violon (Leduc)
3 Tra	nd. Spanish	Bolero, arr. K. & D. Blackwell DUET/PIANO	Fiddle Time Sprinters (OUP) ⊕

SCALES AND ARPEGGIOS: from memory; for further details (including examples) see pages 15, 16–17 & 18

**		
	RANGE	REQUIREMENTS
SCALES		
C, F majors		
G, D minors starting on open strings (natural or harmonic or melodic, at candidate's choice)	1 oct.	separate bows or slurred (2 quavers to a bow), at examiner's choice; even notes or long tonic, at candidate's choice
G, A, B♭ majors	2 oct.	
ARPEGGIOS		
C, F majors	1 o o+	
G, D minors starting on open strings	- 1 oct.	separate bows; - even notes
G, A, Bb majors	2 oct.	- even notes

SIGHT-READING: a short piece of previously unseen music; for further details see pages 22 & 23-24

AURAL TESTS: administered by the examiner from the piano; for further details see pages 45 & 47

Practical Grades Violin from 2024

GRADE 3

THREE PIECES: one chosen by the candidate from each of the three Lists, $\bf A$, $\bf B$ and $\bf C$; for further details see pages 13–14

		COMPOSER	PIECE / WORK / ARRANGER	PUBLICATION (PUBLISHER)
4	1	Trad. American	Blackberry Blossom, arr. Huws Jones	Violin Exam Pieces from 2024, Grade 3 (ABRSM)
	2	Telemann	Loure (from Suite in G, TWV 11:21)	Violin Exam Pieces from 2024, Grade 3 (ABRSM)
	3	Baklanova	Reigen (No. 2 from Acht Leichte Stücke)	Violin Exam Pieces from 2024, Grade 3 (ABRSM)
	4	Boyce	Gavotte (3rd movt from <i>Symphony No. 4 in F</i> , Op. 2 No. 4), arr. Wade	The Young Symphonist, Vol. 2 (Clifton Edition)
	5	Holmstad	Lett på fot (Light-footed) with 1st repeat SOLO	Holmstad: Gamle danser blir som nye (Norsk Musikforlag)
	6	Kling	March, arr. Gazda & Clark DUET	Compatible Duets for Strings, Vol. 2: Violin (Carl Fischer)
	7	F. Küchler	Allegro assai (3rd movt from <i>Concertino in D</i> , Op.15)	F. Küchler: Concertino in D, Op.15 (Bosworth)
	8	Mascitti	Gavotta (4th movt from <i>Sonata in E minor</i> , Op. 2 No.10)	Baroque Violin Pieces, Book 1 (ABRSM)
	9	Mozart	Duo (from <i>12 Duos</i> , K. 487), arr. de Keyser & Waterman DUET	The Young Violinist's Repertoire, Book 3 (Faber)
	10	Telemann	Bourrée (from Wedding Divertissement)	The Best of Grade 3 Violin (Faber)
	11	Barthélemon	Rondo alla Hornpipe (from <i>Keyboard Sonata</i> , Op. 3), arr. K. & D. Blackwell	Violin Mix 3 (ABRSM)
	12	Chaminade	Gavotte, arr. Harris & O'Leary DUET/PIANO	Flexi Violin, Book 2 (Faber)
	13	Seydel	Minuet	Violin Music By Women, A Graded Anthology, Vol. 1 Beginning (Sleepy Puppy Press)
3	1	Humperdinck	Sleep Song (from Hänsel und Gretel), arr. Robjohns	Violin Exam Pieces from 2024, Grade 3 (ABRSM)
	2	Jay Ungar	Ashokan Farewell, arr. Blackwell	Violin Exam Pieces from 2024, Grade 3 (ABRSM)
	3	C. Dancla	Rédowa de Wallerstein (No. 3 from <i>Le mélodiste</i> , Op. 86)	Violin Exam Pieces from 2024, Grade 3 (ABRSM)
	4	Bizet	Habanera (from <i>Carmen</i>), arr. K. & D. Blackwell DUET/PIANO	Fiddle Time Sprinters (OUP) ⊕
	5	G. Concone	Andante pastorale, arr. Gazda & Clark DUET	Compatible Duets for Strings, Vol. 2: Violin (Carl Fischer)
	6	Gebirtig	Moishele Mayn Fraynd, arr. Rowlands	Klezmer Fiddle Tunes (Schott) ●
	7	Barbara Heller	Lalai - A Lullaby to Awaken You?, arr. Mohrs	My First Concert for Violin (Schott)
	8	Elton John & Tim Rice	Can You Feel the Love Tonight? (from <i>The Lion King</i>), arr. Galliford & Neuburg	Top Hits from TV, Movies & Musicals for Violin (Alfred) ●
	9	Papini	Theme and Variations 1 and 2 (from <i>Theme and Variations</i>), trans. Applebaum	Solos for Young Violinists, Vol. 1 (Alfred)
	10	Friedrich Seitz	Adagio (2nd movt from Student Concerto No. 2 in G, Op.13)	Friedrich Seitz: Student Concerto No. 2 in G, Op.13 (Bärenreiter)
	11	African- American Spiritual	Wade in the Water, arr. K. & D. Blackwell DUET/PIANO	Fiddle Time Sprinters (OUP) ⊕
	12	Jennifer Bowman	Lost (from Modern Mosaics)	Jennifer Bowman: Modern Mosaics for Violin (80 Days Publishing)
	13	Trad. Irish	Last Rose of Summer DUET/PIANO	Flexi Violin, Book 2 (Faber)
	1	G. & I. Gershwin, D. & D. Heywar	l got plenty o' nuttin' (from <i>Porgy and Bess</i>), arr. Blackwell d	Violin Exam Pieces from 2024, Grade 3 (ABRSM)

[⊕] Accompaniment(s) published separately, see www.abrsm.org/syllabusclarifications

Accompaniment printable from companion CD

Violin from 2024 Grade 3 Practical Grades

COMPOSER	R PIECE/WORK/ARRANGER	PUBLICATION (PUBLISHER)
James B. Wilson	A Shanty for Ludwig	Violin Exam Pieces from 2024, Grade 3 (ABRSM)
Bartók	Pillow Dance (No.14 from 44 Duos) DUET	Bartók: 44 Duos for Two Violins, Vol. 1 (Universal)
L. Bernstei	in I feel pretty (from West Side Story), arr. Wastall solo part	Session Time for Strings: Violin (Boosey & Hawkes) ⊕
Katherine Hugh Colle	a stime, sides (reserved and sides)	Katherine & Hugh Colledge: Shooting Stars for Violin (Boosey & Hawkes)
C. Dancla	Chasse du jeune Henry (No.17 from 36 études mélodiques et faciles, Op.84) SOLO	C. Dancla: 36 Melodious and Easy Studies, Op. 84 (Schott)
Grechanin	ov The Joker (No. 3 from <i>Early Morning</i> , Op. 126a)	The Young Violinist's Repertoire, Book 3 (Faber)
Thomas Gregory	Vamoose	Vamoosh Violin, Book 2 (Vamoosh) ⊕
S. Nelson	Toad in the Hole without improvisation DUET/PIANO	Technitunes for Violin (Boosey & Hawkes) ⊕
Ewa Iwan	Flea (from Musical Journeys, Book 1)	Ewa Iwan: Musical Journeys for Violin, Book 1 (PWM)
Trad. Ukrai	inian Halya carries water, arr. Stephen & Rowlands DUET/PIANO	Violin Mix 3 (ABRSM)
Roland Orzabal	Mad World (arr.)	Pop Performance Pieces for Violin (Chester)

SCALES AND ARPEGGIOS: from memory; for further details (including examples) see pages 15, 16-17 & 18

RANGE	REQUIREMENTS
1 oct.	- 1/2
	separate bows or slurred (2 quavers to a bow), at examiner's choice;
2 oct.	even notes or long tonic, at candidate's choice
1 oct.	separate bows or slurred (3 notes to a bow), at
2 4	examiner's choice;
- 2 UCT.	even notes
1 oct.	separate bows; even notes
	- 2 oct.

SIGHT-READING: a short piece of previously unseen music; for further details see pages 22 & 23-24

AURAL TESTS: administered by the examiner from the piano; for further details see pages 45 & 47

Practical Grades Violin from 2024

GRADE 4

THREE PIECES: one chosen by the candidate from each of the three Lists, **A**, **B** and **C**; for further details see pages 13–14

		COMPOSER	PIECE / WORK / ARRANGER	PUBLICATION (PUBLISHER)
1		Bacewicz	Prelude (from Easy Pieces, Book 1)	Violin Exam Pieces from 2024, Grade 4 (ABRSM)
2		Trad. American	Ragtime Annie, arr. Huws Jones	Violin Exam Pieces from 2024, Grade 4 (ABRSM)
3	3	A. Veracini	Vivace (4th movt from Sonata in G minor, Op. 3 No. 7) with first repeat	Violin Exam Pieces from 2024, Grade 4 (ABRSM)
4	4	Anon. Italian	Trotto, arr. Huws Jones	The Young Violinist's Early Music Collection (Faber)
	5	Beethoven	Menuetto (from Serenade No.1 in D, Op. 8), arr. Nagy	Introduction to the Great Composers (Bärenreiter)
6	5	Weber	Allegramente (from <i>Rondo</i> , Op. 3 No. 6), arr. Nagy	Introduction to the Great Composers (Bärenreiter)
7	7	Handel	Rondeau (from <i>Sonata in E minor</i> , Op. 5 No. 3), arr. Forbes	First Violin, Book 3 (ABRSM)
8	3	L. Mozart	Presto (3rd movt from <i>Symphony in G</i>), arr. Wade	The Young Symphonist, Vol. 2 (Clifton Edition)
Ġ	9	Purcell	Rondeau (from Abdelazar), arr. Cohen	Encore Violin, Book 2 (ABRSM) <i>or</i> The Best of Grade 4 Violin (Faber)
1	10	N. Sokolovsky	Menuett	Small Concert Pieces, Vol. 1 (EMB Zeneműkiadó)
1	11	Anon. French	Estampie royal, arr. Huws Jones	Encore Violin, Book 2 (ABRSM)
1	12	J. Gibbs	Aria and Variation 1 (from Sonata in D minor, Op.1 No.1), arr. Nelson	Sheila M. Nelson's Baroque Violinist (Boosey & Hawkes)
1	13	Rachel Laurin	The Sugar Shack (from <i>Three Canadian Scenes</i> , Op.104)	Lyrical Violin Legends (Allegro)
3 1	I	Joe Hisaishi	The Legend of Ashitaka (from <i>Princess Mononoke</i>), arr. Shimazu	Violin Exam Pieces from 2024, Grade 4 (ABRSM)
2	2	F. Price	The Deserted Garden	Violin Exam Pieces from 2024, Grade 4 (ABRSM)
3	3	Holst	Ländler, arr. Salter	Violin Exam Pieces from 2024, Grade 4 (ABRSM)
4	4	Y. Bowen	Melody	First Violin, Book 3 (ABRSM)
į	5	Bridge	Spring Song (No. 2 from Four Short Pieces, H.104)	Bridge: Spring Song and Lullaby (Stainer & Bell)
6	5	Carse	Chant de l'escarpolette	Classic Carse, Book 2 (Stainer & Bell)
7	7	J. P. E. Martini	Plaisir d'amour, arr. Danbé	J. P. E. Martini: Plaisir d'amour (Schott)
8	3	Martinů	Andante (No. 3 from Four Intermezzos, H. 261)	Martinů: Intermezzo (Bärenreiter Praha)
9	9	Mendelssohn	Andante con moto (2nd movt from <i>Symphony No. 4, 'The Italian'</i> , Op. 90), arr. Wade	The Young Symphonist, Vol. 2 (Clifton Edition)
1	10	Trad. Breton	Lament, arr. Huws Jones violin melody	The French Fiddler (Boosey & Hawkes)
1	11	Toivo Kuula	Morning Song, arr. North	Lyrical Violin Legends (Allegro)
1	12	Schubert	Romanze, arr. Nagy	Introduction to the Great Composers (Bärenreiter)
1	13	J. S. Skinner	The Cradle Song	Alastair Hardie's Compliments to 'The King' (Hardie Press)
1	ı	Ewa Iwan	Butterfly (from Musical Journeys, Book 1)	Violin Exam Pieces from 2024, Grade 4 (ABRSM)
2	2	Lagye	Danse espagnole, Op.102	Violin Exam Pieces from 2024, Grade 4 (ABRSM)
3	3	Bart Howard	Fly me to the moon, arr. lles	Violin Exam Pieces from 2024, Grade 4 (ABRSM)
4	4	Gebirtig	Avreml der Marvikher, arr. Rowlands	Klezmer Fiddle Tunes (Schott) ●
į	5	Hadjiev	Rondino, arr. de Keyser & Waterman	The Best of Grade 4 Violin (Faber)
6	5	Kabalevsky	The Clowns, arr. de Keyser & Waterman	The Young Violinist's Repertoire, Book 3 (Faber)
7		D. Obijalska & M. Wawruk	Gadabout Cat (from Fiddling Notes)	Obijalska & Wawruk: Fiddling Notes (PWM)

C

Violin from 2024 Grade 4 Practical Grades

	COMPOSER	PIECE / WORK / ARRANGER	PUBLICATION (PUBLISHER)
8	G. M. Rodríguez	La cumparsita, arr. Huws Jones violin melody	The Fiddler Playalong Violin Collection 2 (Boosey & Hawkes) <i>or</i> The Tango Fiddler (Boosey & Hawkes)
9	J. S. Skinner	MacPherson's Blade	Alastair Hardie's Compliments to 'The King' (Hardie Press)
10	Trad. Russian	Chubchik, arr. Stephen with final repeat SOLO	Russian Fiddle Tunes (Schott)
11	African- American Spiritual	Joshua fit the battle of Jericho, arr. Blackwell	Solo Time for Violin, Book 1 (OUP)
12	C. Bohm Valse Lente (No. 2 from <i>Moments musicaux</i> , Op. 380)		Encore Violin, Book 2 (ABRSM)
13	Christopher Norton	King Boogie (No. 6 from The Christopher Norton Concert Collection)	The Christopher Norton Concert Collection for Violin (Boosey & Hawkes)

SCALES AND ARPEGGIOS: from memory; for further details (including examples) see pages 15, 16-17 & 18

3.		
	RANGE	REQUIREMENTS
SCALES		
A♭, B, C, E majors		separate bows or slurred (2 beats to a bow), at examiner's choice; even notes or long tonic, at candidate's choice
G, B, C minors (harmonic <i>or</i> melodic, at candidate's choice)	2 oct.	
ARPEGGIOS		
A♭, B, C, E majors		separate bows <i>or</i> slurred (3 notes to a bow), at examiner's choice; even notes
G, B, C minors	2 oct.	
DOMINANT SEVENTHS (resolving on tonic)		
in the key of C starting on open string G	14	separate bows;
in the key of D starting on bottom A	– 1 oct.	even notes
CHROMATIC SCALES		
starting on A bottom A	1 oct.	separate bows or slurred (4 notes to a bow), at
starting on E bottom E		examiner's choice; even notes

SIGHT-READING: a short piece of previously unseen music; for further details see pages 22 & 23-24

AURAL TESTS: administered by the examiner from the piano; for further details see pages 45 & 48

Practical Grades Violin from 2024

GRADE 5

THREE PIECES: one chosen by the candidate from each of the three Lists, $\bf A$, $\bf B$ and $\bf C$; for further details see pages 13–14

		COMPOSER	PIECE / WORK / ARRANGER	PUBLICATION (PUBLISHER)
4	1	Corrette	Giga (from Sonata in D, Op. 25 No. 5), arr. Jones	Violin Exam Pieces from 2024, Grade 5 (ABRSM)
	2	attrib. Handel	Allegro (2nd movt from <i>Sonata in F</i> , Op.1 No.12, HWV 370)	Violin Exam Pieces from 2024, Grade 5 (ABRSM)
	3	Jean Baptiste Loeillet	Giga (4th movt from <i>Sonata in G minor</i> , Op. 5 No. 6)	Violin Exam Pieces from 2024, Grade 5 (ABRSM)
	4	J. C. Bach	Presto (3rd movt from <i>Symphony No. 4</i>), arr. Wade	The Young Symphonist, Vol. 3 (Clifton Edition)
	5	Boyce	Allegro (1st movt from <i>Symphony No. 4 in F</i>), arr. Wade	The Young Symphonist, Vol. 3 (Clifton Edition)
	6	J. S. Bach	Bereite dich, Zion (from Weihnachtsoratorium, BWV 248), arr. K. & D. Blackwell	Bach for Violin (OUP)
7	7	Gossec	Tambourin, arr. Nelson	Sheila M. Nelson's Classical Violinist (Boosey & Hawkes)
8		Joachim Johow	Café classique (No.5 from Coffee & Violin)	Joachim Johow: Coffee & Violin (Schott)
	9	Senaillé	Allegro (spiritoso) (4th movt from <i>Sonata No. 4</i> in <i>D minor</i>)	Senaillé: Sonata in D minor (OUP or Schott)
	10	Leclair	Allegro (2nd movt from <i>Sonata in B minor</i> , Op. 2 No.11)	Französische Violinmusik der Barockzeit 2 (Henle)
	11	Mascitti	Giga	Grade by Grade, Violin Grade 5 (Boosey & Hawkes) or Sheila M. Nelson's Baroque Violinist (Boosey & Hawkes)
	12	Telemann	Allegro (2nd movt from Sonata in G, TWV 41:G1)	Telemann: 6 Sonatas for Violin (Schott)
	13	Vivaldi	Allemanda (2nd movt from <i>Sonata in F</i> , RV 20 Op. 2)	Vivaldi: 12 Sonatas for Violin, Op. 2 Book 1 (Schott) or Baroque Violin Pieces, Book 3 (ABRSM)
В	1	Andrée	Romance (No.1 from <i>Two Romances</i>) mute optional	Violin Exam Pieces from 2024, Grade 5 (ABRSM)
	2	Trad. Shanxi	Leaving Home, arr. Long solo	Violin Exam Pieces from 2024, Grade 5 (ABRSM)
	3	Sherwin & Maschwitz	A Nightingale Sang in Berkeley Square, arr. Iles	Violin Exam Pieces from 2024, Grade 5 (ABRSM)
	4	Bridge	Cradle Song, H.96	Bridge: Three Pieces for Violin (Faber) or The Best of Grade 5 Violin (Faber)
	5	Ireland	Berceuse	Ireland: Berceuse for Violin (Stainer & Bell)
	6	attrib. Paradis	Sicilienne, arr. Dushkin	Paradis: Sicilienne for Violin or Cello (Schott) or Encore Violin, Book 3 (ABRSM)
	7	Pergolesi	Siciliano	Small Concert Pieces, Vol. 1 (EMB Zeneműkiadó)
	8	Rieding	Andante sostenuto (2nd movt from <i>Concertino</i> in G, Op. 24)	Rieding: Concertino in G, Op. 24 (Bosworth)
	9	Shostakovich	Elegie, arr. Fortunatov	Shostakovich: Albumstücke (Peters or Sikorski)
	10	Tchaikovsky	Waltz (from Serenade for Strings), arr. Huws Jones	Going Solo for Violin (Faber)
	11	Branscombe	An Old Love Tale, Op. 21 No.1, arr. Cooper mute and sul G optional	Violin Music By Women: A Graded Anthology, Vol. 3 Intermediate 2 (Sleepy Puppy Press)
	12	Sally Greenaway	Danza del Anhelo	Lyrical Violin Legends (Allegro)
	13	Joe Hisaishi	Departure (from Kiki's Delivery Service), arr. Shimazu	Joe Hisaishi: Studio Ghibli Songs for Violin, Easy-Intermediate (Yamaha)
	1	Barbara Arens	Tango Habanera	Violin Exam Pieces from 2024, Grade 5 (ABRSM)
		Tailleferre	Moderato (1st movt from Sonatine)	Violin Exam Pieces from 2024, Grade 5 (ABRSM)

Violin from 2024 Grade 5 Practical Grades

	COMPOSER	PIECE / WORK / ARRANGER	PUBLICATION (PUBLISHER)
3	Hille	Czardas (No. 3 from Hungarian Sketches, Op. 23)	Violin Exam Pieces from 2024, Grade 5 (ABRSM)
4	Diana Burrell	The Secrets of the Dark Pool in the Pine Forest	Diana Burrell: The Secrets of the Dark Pool in the Pine Forest (UMP)
5	Kodály	Intermezzo (from <i>Háry János</i>), arr. Kolman	Universal Violin Album, Vol. 3 (Universal)
6	Timothy & Natasha Kraemer	Cossack Dance	Gypsy Jazz: Intermediate Level (Faber) or The Best of Grade 5 Violin (Faber)
7	Lavildevan	Sugar with Cinnamon, arr. K. & D. Blackwell	Solo Time for Violin, Book 2 (OUP)
8	Trad. Klezmer	Hava Nagila, arr. Stephen & Rowlands	Klezmer Fiddle Tunes (Schott) ●
9	Richard Wade	Barn Dance (from Way Out West)	Richard Wade: Way Out West (Queen's Temple Publications)
10	Joe Hisaishi	A Town with an Ocean View (from Kiki's Delivery Service), arr. Shimazu	Joe Hisaishi: Studio Ghibli Songs for Violin, Intermediate (Yamaha)
11	Ewa Iwan	Tarantella (from Musical Journeys, Book 1)	Ewa Iwan: Musical Journeys for Violin, Book 1 (PWM)
12	Perlman	Hora-Hatikvah (1st movt from Israeli Concertino)	Perlman: Israeli Concertino (Boosey & Hawkes)
13	Marceli Popławski	Spanish Dance	Marceli Popławski: Easy Pieces for Violin (PWM)

SCALES AND ARPEGGIOS: from memory; for further details (including examples) see pages 15, 16-17 & 18

	RANGE	REQUIREMENTS
SCALES		
D♭, Ε♭, F majors		
B, C#, E minors (harmonic <i>or</i> melodic, at candidate's choice)	2 oct.	separate bows or slurred (2 beats to a bow), at examiner's choice:
G, A majors		even notes or long tonic, at candidate's choice
G, A minors (harmonic <i>or</i> melodic, at candidate's choice)	3 oct.	,
ARPEGGIOS		
Db, Eb, F majors	24	
B, C#, E minors	2 oct.	separate bows <i>or</i> slurred (3 notes to a bow), at examiner's choice;
G, A majors	- 3 oct.	even notes
G, A minors	3 OCI.	
DOMINANT SEVENTHS (resolving on tonic)		
in the key of B♭	1 oct.	separate bows or slurred (4 notes to a bow), at
in the keys of C and D	2 oct.	examiner's choice; even notes
DIMINISHED SEVENTHS		
starting on G open string	1 o o t	separate bows;
starting on D open string	1 oct.	even notes
CHROMATIC SCALES		
starting on G, A and Bb	2 oct.	separate bows <i>or</i> slurred (4 notes to a bow), at examiner's choice; even notes

SIGHT-READING: a short piece of previously unseen music; for further details see pages 22 & 23-24

AURAL TESTS: administered by the examiner from the piano; for further details see pages 45 & 49

Practical Grades Violin from 2024

GRADE 6

PREREQUISITE FOR ENTRY: ABRSM Grade 5 (or above) in Music Theory, Practical Musicianship or a Practical Grades solo Jazz instrument. For alternatives, see www.abrsm.org/prerequisite.

THREE PIECES: one chosen by the candidate from each of the three Lists, A, B and C; for further details see pages 13-14

-		P4000 10 1 1			
		COMPOSER	PIECE/ WORK / ARRANGER	PUBLICATION (PUBLISHER)	
1	1	Bonporti	Giga (3rd movt from <i>Invention in Bb</i> , Op.10 No.5)	Violin Exam Pieces from 2024, Grade 6 (ABRSM)	
:	2	Vivaldi	Allegro (2nd movt from <i>Sonata in G minor</i> , RV 28)	Violin Exam Pieces from 2024, Grade 6 (ABRSM)	
3	3	Bizet	Toreador Song (from Carmen), arr. Blackwell	Violin Exam Pieces from 2024, Grade 6 (ABRSM)	
•	4	J. S. Bach	Auch mit gedämpften, schwachen Stimmen (from <i>Cantata</i> , BWV 36), arr. K. & D. Blackwell	Bach for Violin (OUP)	
!	5	Beethoven	Andante and Variations 1 and 6 (from Andante and Variations, WoO 44b), arr. Isserlis	Beethoven: Andante con variazioni, for Violin (Faber)	
•	6	Corelli	Allegro (4th movt from <i>Sonata in C</i> , Op. 5 No. 3)	Corelli: Violin Sonatas, Op. 5, Vol. 1 (Wiener Urtext) or Corelli: 12 Sonatas, Op. 5, Vol. 1 (Schott)	
	7	Geminiani	Affettuoso and Allegro (3rd and 4th movts from Sonata in C, Op. 4 No. 3)	Italian Violin Music of the Baroque Period, Vol. 1 (Henle)	
8	8	J. Stamitz	Minuetto-Minore-Altro (3rd movt from Sonata in D, Op. 6 No. 5)	Bohemian Violin Sonatas, Vol. 1 (Henle)	
9	9	Telemann	Adagio and Allegro assai (1st and 2nd movts from <i>Sonatina in A</i> , TWV 41:A2)	Telemann: Six Sonatinas (Amadeus) or Violinissimo: Concertino (Schott)	
1	10	Vivaldi	Preludio and Allemanda (1st and 2nd movts from <i>Sonata in Bb</i> , Op. 5 No. 3, RV 33)	Vivaldi: Four Sonatas, Op. 5 Nos. 1-4 (European Music Archive)	
1	11	Foulis	Allegro (1st movt from Sonata No. 3 in E)	Foulis: Six Sonatas for Violin (Hardie Press)	
1	12	Grétry	Tambourin	Suzuki Violin School, Vol. 8 (Alfred) ⊕	
1	13	F. M. Veracini	Giga (3rd movt from Sonata Accademica in E minor, Op. 2 No. 8)	F. M. Veracini: Sonata Accademica in E minor (Peters)	
) 1	1	Burleigh	Andante (No.1 from Southland Sketches) mute optional	Violin Exam Pieces from 2024, Grade 6 (ABRSM)	
	2	Elgar	Chanson de nuit, Op.15 No.1	Violin Exam Pieces from 2024, Grade 6 (ABRSM)	
3	3	Pejačević	Romance	Violin Exam Pieces from 2024, Grade 6 (ABRSM)	
	4	L. Boulanger	Nocturne	Encore Violin, Book 3 (ABRSM)	
!	5	C. A. Gibbs	The Silent Pool (No. 3 from <i>Three Pieces for Violin</i>)	C. A. Gibbs: The Silent Pool (Chester)	
•	6	Nigel Hess	Theme (from Ladies in Lavender)	Nigel Hess: Theme from Ladies in Lavender for Violin (Faber)	
-	7	Kreisler	Andantino in the Style of Martini	Kreisler: Andantino in the Style of Martini (Schott)	
ŧ	8	Shostakovich	Romanze in D, arr. Fortunatov	No. 7 from Shostakovich: Albumstücke (Peters <i>or</i> Sikorski)	
9	9	Tacchinardi	Romance (No.11 from <i>Dodici miniature</i>)	Tacchinardi: Dodici miniature, Book 2 (Dohr)	
1	10	Mel Bonis	Andante religioso (No.1 from <i>Trois pièces</i>)	Mel Bonis: 3 Pieces for Violin (Lemoine)	
1	11	Debussy	En bateau (No.1 from <i>Petite Suite</i>), trans. Choisnel <i>mute optional</i>	Debussy: En bateau for Violin (Durand)	
1	12	Mozart	Andante (from <i>Piano Sonata in C</i> , K. 545), arr. Blackwell	Solo Time for Violin, Book 2 (OUP)	
1	13	Pergolesi	Arietta	Singing Violin, Vol. 3 (PWM)	
١.	1	Marga Richter	Moderato (No.1 from <i>Three Pieces</i>)	Violin Exam Pieces from 2024, Grade 6 (ABRSM)	
, ,			TI D 1 II T 1	Violin Evam Diagos from 2024 Crado 6 (APDSM)	
	2	J. S. Skinner	The Deil amang the Tailors	Violin Exam Pieces from 2024, Grade 6 (ABRSM)	

Violin from 2024 Grade 6 Practical Grades

	COMPOSER	PIECE / WORK / ARRANGER	PUBLICATION (PUBLISHER)
4	C. Bohm	Bolero (No. 9 from Albumblätter)	C. Bohm: Bolero (Simrock) or Encore Violin, Book 3 (ABRSM)
5	Szelényi	Youngsters' Dance (No.19 from 24 Easy Little Concert Pieces)	Encore Violin, Book 3 (ABRSM) or Szelényi: 24 Easy Little Concert Pieces, Vol. 2 (EMB Zeneműkiadó)
6	Mistowski	Hornpipe	Mistowski: Hornpipe (Chester)
7	Nölck	Hungarian Dance, Op.196 No.5	Sheila M. Nelson's Romantic Violinist (Boosey & Hawkes)
8	Rieding	Allegro (3rd movt from Concertino in G, Op. 24)	Rieding: Concertino in G, Op. 24 (Bosworth)
9	Trad. Russian	Black Eyes, arr. Waterfield	Gypsy Jazz: Intermediate Level (Faber)
10	Pauline Viardot	Berceuse (No. 3 from Six morceaux)	Pauline Viardot: Six morceaux (Hildegard)
11	Barns	Canzonetta	Barns: Selected Short Pieces (Sleepy Puppy Press)
12	Christopher Norton	Cycling, arr. Jennings	Christopher Norton: Microjazz Expansions for Violin (Boosey & Hawkes)
13	Bright Sheng	Dream Song (No.1 from Three Fantasies)	Bright Sheng: Three Fantasies (Hal Leonard-Schirmer)

SCALES AND ARPEGGIOS: from memory; for further details (including examples) see pages 15, 16-17 & 18

	RANGE	REQUIREMENTS
SCALES		
C, Eb, F# majors and minors (minors harmonic <i>and</i> melodic)	2 oct.	separate bows or slurred (7 notes to a bow), at examiner's choice:
G, Bb majors and minors (minors harmonic <i>and</i> melodic)	3 oct.	even notes <i>or</i> long tonic, at candidate's choice
ARPEGGIOS		
C, Eb, F‡ majors and minors	2 oct.	separate bows <i>or</i> slurred (6 notes to a bow), at examiner's choice; even notes
G, Bb majors and minors	3 oct.	separate bows or slurred (3 notes to a bow), at examiner's choice; even notes
DOMINANT SEVENTHS (resolving on tonic)		
in the keys of C, E♭ and F	2 oct.	separate bows <i>or</i> slurred (4 notes to a bow), at examiner's choice; even notes
DIMINISHED SEVENTHS		
starting on G, B♭ and C	2 oct.	separate bows <i>or</i> slurred (4 notes to a bow), at examiner's choice; even notes
CHROMATIC SCALES		
starting on G, B♭ and C	2 oct.	separate bows <i>or</i> slurred (6 notes to a bow), at examiner's choice; even notes
DOUBLE-STOP SCALE IN BROKEN STEPS		
in sixths, in Bb major	1 oct.	see page 16

SIGHT-READING: a short piece of previously unseen music; for further details see pages 22 & 23-24

AURAL TESTS: administered by the examiner from the piano; for further details see pages 45 & 50

Practical Grades Violin from 2024

GRADE 7

PREREQUISITE FOR ENTRY: ABRSM Grade 5 (or above) in Music Theory, Practical Musicianship or a Practical Grades solo Jazz instrument. For alternatives, see www.abrsm.org/prerequisite.

THREE PIECES: one chosen by the candidate from each of the three Lists, $\bf A$, $\bf B$ and $\bf C$; for further details see pages 13–14

	F-0 · ·		
	COMPOSER	PIECE / WORK / ARRANGER	PUBLICATION (PUBLISHER)
1	J. Gibbs	Allemande (2nd movt from <i>Sonata in D minor</i> , Op.1 No.1)	Violin Exam Pieces from 2024, Grade 7 (ABRSM)
2	Albinoni	Allegro assai (2nd movt from <i>Sonata in Bb</i> , Op. 6 No.12) b.6 and b.44 lower two notes in chord optional	Violin Exam Pieces from 2024, Grade 7 (ABRSM)
3	Telemann	Vivace (2nd movt from <i>Fantasia No. 9 in B minor,</i> TWV 40:22) SOLO	Violin Exam Pieces from 2024, Grade 7 (ABRSM)
4	Beethoven	Rondo: Allegro (3rd movt from <i>Sonata in D</i> , Op.12 No.1)	Beethoven: Sonata in D, Op.12 No.1 (Schott) or Beethoven: Sonatas for Piano and Violin, Vol. 1 (Henle)
5	Haydn	Allegro (3rd movt from <i>Concerto in G</i> , Hob. VIIa:4)	Haydn: Violin Concerto in G, Hob. VIIa:4 (Henle) or Haydn: Concerto No. 2 in G, Hob. VIIa:4 (Schott)
6	Schubert	Allegro moderato (1st movt from <i>Sonata in A minor</i> , Op.137 No. 2, D. 385)	Schubert: Three Sonatinas, Op.137 (Peters) or Schubert: Sonatas for Piano and Violin (Wiener Urtext)
7	Tartini	Adagio and Allegro (3rd and 4th movts from Sinfonia in C)	Italian Violin Music of the Baroque Period, Vol. 1 (Henle)
8	A. Veracini	Largo and Vivace (1st and 2nd movts from Sonata in Bb, Op. 3 No. 6)	Italian Violin Music of the Baroque Period, Vol. 1 (Henle)
9	Telemann	Grave and Allegro (3rd and 2nd movts from Fantasia No.1 in Bb, TWV 40:14) SOLO	Telemann: 12 Fantasias for Violin Solo (Bärenreiter <i>or</i> Wiener Urtext)
10	Vivaldi	Sonata in G, Op. 2 No. 8, RV 23 complete*	Pp.13-14 from Violinissimo: La Follia (Schott)
11	Chevalier de Saint-Georges	Allegro (1st movt from <i>Sonata No. 3 in G Minor</i> , Op.1b)	Chevalier de Saint-Georges: Three Sonatas for Violin, Op.1(b) (Artaria)
12	M. Clements	Avalanche solo	Bluegrass Fiddle Styles (Music Sales)
13	Mozart	Allegro (1st movt from <i>Sonata in E minor</i> , K. 304 (300c))	Mozart: Sonatas for Piano and Violin, Vol. 1 (Henle) or Mozart: Sonatas for Violin & Piano: The Mannheim, Paris Salzburg Sonatas (Bärenreiter)
1	Mel Bonis	Allegretto non troppo, Op. 84	Violin Exam Pieces from 2024, Grade 7 (ABRSM)
2	Sarasate	Playera (No.1 from Spanische Tänze, Op. 23)	Violin Exam Pieces from 2024, Grade 7 (ABRSM)
3	Barns	Morceau (from Two Compositions)	Violin Exam Pieces from 2024, Grade 7 (ABRSM)
4	A. Beach	Lento espressivo, Op.125	A. Beach: Lento espressivo, Op.125 (Hildegard)
5	Chaminade	Andantino (No.1 from <i>Trois morceaux</i> , Op. 31)	Chaminade: Trois morceaux, Op. 31 (Masters Music Publications)
6	N. Paganini	Cantabile	N. Paganini: Cantabile (Ricordi or Universal UE7014) or Sheila M. Nelson's Romantic Violinist (Boosey & Hawkes)
7	John Rutter	Lament for the Holy City	John Rutter: Lament for the Holy City (OUP)
8	Sibelius	Romance (No. 2 from Four Pieces, Op. 78)	Sibelius: Romance, Op. 78 No. 2 (Hansen)
9	H. Wieniawski	Romance: Andante non troppo (2nd movt from Concerto No. 2 in D minor, Op. 22) octaves in bb. 56-58 optional	H. Wieniawski: Concerto No. 2 in D minor, Op. 22 (PWM or Peters)
10	S. Coleridge- Taylor	Cavatina (No. 2 from <i>Suite de Pièces</i> , Op. 3)	S. Coleridge-Taylor: Suite de Pièces (Schott)
11	C. Dancla	Air Varié on a Theme by Donizetti, Op. 89 No. 4 complete	Sheila M. Nelson's Romantic Violinist (Boosey & Hawkes)
12	Glazunov	Meditation, Op. 32	Glazunov: Méditation (Carl Fischer) or Glazunov: Meditation for Violin (Belaieff)
13	Smetana	Moderato (No.1 from Aus der Heimat), arr. Sitt	Smetana: Aus Der Heimat (Peters)

^{*} For further information, see www.abrsm.org/syllabusclarifications

Violin from 2024 Grade 7 Practical Grades

	COMPOSER	PIECE / WORK / ARRANGER	PUBLICATION (PUBLISHER)
1	Arensky	Sérénade (No. 2 from Four Pieces, Op. 30)	Violin Exam Pieces from 2024, Grade 7 (ABRSM)
2	F. Price	Elfentanz	Violin Exam Pieces from 2024, Grade 7 (ABRSM)
3	Hubay	Bolero (No. 3 from <i>Cinq morceaux</i> caractéristiques, Op. 51)	Violin Exam Pieces from 2024, Grade 7 (ABRSM)
4	Gardel	Por una cabeza, arr. Birtel	Gardel: Por una cabeza, for Violin (Dohr)
5	Glazunov	Sérénade espagnole, arr. Kreisler	Glazunov: Sérénade espagnole, for Violin (Schott)
6	Grainger	Molly on the Shore, arr. Kreisler	Grainger: Molly on the Shore for Violin (Schott)
7	Stephen Hough	The Mad Tea Party	Stephen Hough: The Mad Tea Party (Weinberger)
8	Joplin	The Chrysanthemum, arr. Förster	Joplin: Six Ragtimes for Violin, Vol. 1 (Kunzelmann)
9	Lutosławski	Recitative e arioso	Lutosławski: Recitativo e arioso (Chester)
10	Brahms	Hungarian Dance No. 7	Sheila M. Nelson's Romantic Violinist (Boosey & Hawkes)
11	Moszkowski	Con moto (No. 3 from <i>Spanische Tänze</i> , Op.12), arr. Scharwenka	Moszkowski: Spanish Dances (Peters)
12	Claire Scholes	Knees Up Mambo	Violin Music By Women: A Graded Anthology, Vol. 3 Intermediate 2 (Sleepy Puppy Press)
13	J. S. Skinner	Back to the Hills, arr. Hardie	Alastair Hardie's Compliments to 'The King' (Hardie Press)

SCALES AND ARPEGGIOS: from memory; for further details (including examples) see pages 15, 16–17 $\&\,18$

	RANGE	REQUIREMENTS
SCALES		
F, F# majors and minors (minors harmonic <i>and</i> melodic)	2 oct.	separate bows or slurred (7 notes to a bow), at examiner's choice:
A, B, D majors and minors (minors harmonic <i>and</i> melodic)	3 oct.	even notes or long tonic, at candidate's choice
ARPEGGIOS		
F, F# majors and minors	2 oct.	separate bows or slurred (6 notes to a bow), at examiner's choice; even notes
A, B, D majors and minors	3 oct.	separate bows <i>or</i> slurred (3 notes to a bow), at examiner's choice; even notes
DOMINANT SEVENTHS (resolving on tonic)		
in the keys of G and B♭	2 oct.	separate bows or slurred (4 notes to a bow), at
in the keys of D and E	3 oct.	examiner's choice; even notes
DIMINISHED SEVENTHS		
starting on D and F	2 oct.	separate bows or slurred (4 notes to a bow), at
starting on A and B	3 oct.	examiner's choice; even notes
CHROMATIC SCALES		
starting on D and F	2 oct.	separate bows or slurred (12 notes to a bow), at
starting on A and B	3 oct.	examiner's choice; even notes
DOUBLE-STOP SCALES IN BROKEN STEPS		
in sixths, in G and Bb majors	1 oct.	see page 16
in octaves, in D major	i oct.	

SIGHT-READING: a short piece of previously unseen music; for further details see pages 22 & 23-24

AURAL TESTS: administered by the examiner from the piano; for further details see pages 45 & 51

Violin from 2024 Practical Grades

GRADE 8

PREREQUISITE FOR ENTRY: ABRSM Grade 5 (or above) in Music Theory, Practical Musicianship or a Practical Grades solo Jazz instrument. For alternatives, see www.abrsm.org/prerequisite.

THREE PIECES: one chosen by the candidate from each of the three Lists, $\bf A$, $\bf B$ and $\bf C$; for further details see pages 13–14

Candidates must choose at least one accompanied piece.

	Candidates must choose at least one accompanied piece.			
	COMPOSER	PIECE / WORK / ARRANGER	PUBLICATION (PUBLISHER)	
1	Dauvergne	Allegro (4th movt from Sonata in E, Op. 2 No.11)	Violin Exam Pieces from 2024, Grade 8 (ABRSM)	
2	Mozart	Allegro con spirito (1st movt from <i>Sonata No.</i> 6, K. 306)	Violin Exam Pieces from 2024, Grade 8 (ABRSM)	
3	Nardini	Allegro moderato (1st movt from <i>Concerto in E minor</i>), arr. Hauser	Violin Exam Pieces from 2024, Grade 8 (ABRSM)	
4	J. S. Bach	Allemanda (1st movt from <i>Partita No. 2 in D minor</i> , BWV 1004) solo	J. S. Bach: Three Sonatas and Three Partitas, BWV 1001-1006 (Bärenreiter)	
5	J. S. Bach	1st movt (from Concerto in A minor, BWV 1041) violin to play in tuttis	J. S. Bach: Concerto in A minor, BWV 1041 (Henle <i>or</i> Bärenreiter)	
6	Beethoven	Allegro vivace (3rd movt from Sonata in G, Op. 30 No. 3)	Beethoven: Sonatas for Piano and Violin, Vol. 2 (Henle)	
7	Corelli	Vivace, Adagio and Allegro (3rd, 4th and 5th movts from Sonata in F, Op. 5 No. 4) ornamentation in 4th movt optional	Corelli: Violin Sonatas, Op. 5, Vol. 1 (Wiener Urtext) or Corelli: 12 Sonatas, Op. 5, Vol. 1 (Schott)	
8	Kammel	Tempo giusto (3rd movt from Sonata in A, Op.10 No.2) bb. 44-45, 102-3 & 110-111 may be separately bowed	Bohemian Violin Sonatas, Vol. 1 (Henle)	
9	Mozart	Largo-Allegro (1st movt from <i>Sonata in B♭</i> , K. 454)	Mozart: Sonatas for Piano and Violin, Vol. 3 (Henle) <i>or</i> Mozart: Complete Works for Piano and Violin, Vol. 2 (Bärenreiter)	
10	Schreivogel	Larghetto and Vivace (2nd and 1st movts from Sonata in Eb)	Schreivogel: Sonata in Eb (Edition HH)	
11	Haydn	Allegro moderato (1st movt from <i>Concerto in G</i> , Hob. VIIa:4)	Haydn: Concerto No. 2 in G, Hob. VIIa/4 (Peters)	
12	Stravinsky	Introduzione and Serenata (1st and 2nd movts from <i>Suite Italienne</i>), trans. Stravinsky & Dushkin	Stravinsky: Suite Italienne for Violin (Boosey & Hawkes)	
13	Vivaldi	Allegro (1st movt from Concerto in E, 'La Primavera', Op. 8 No.1, RV 269)	Vivaldi: Concerto in E, Op. 8 No.1 'Spring' (Peters)	
1	A. Beach	Romance, Op. 23	Violin Exam Pieces from 2024, Grade 8 (ABRSM)	
2	S. Coleridge- Taylor	African Dance No. 2 (from Four African Dances, Op. 58)	Violin Exam Pieces from 2024, Grade 8 (ABRSM)	
3	Suk	Un poco triste (No. 3 from Four Pieces, Op.17)	Violin Exam Pieces from 2024, Grade 8 (ABRSM)	
4	Albéniz	Tango, Op.165 No. 2, arr. Kreisler	Albéniz: Tango for Violin, arr. Kreisler (Schott) or Fritz Kreisler Repertoire (Schott)	
5	Brahms	Presto agitato (4th movt from <i>Sonata No. 3 in D minor</i> , Op.108)	Brahms: Sonata in D minor, Op.108 (Bärenreiter) or Brahms: Sonata for Piano and Violin, Op.108 (Wiener Urtext)	
6	Lalo	Andante (4th movt from <i>Symphonie espagnole</i> , Op. 21)	Lalo: Symphonie espagnole, Op. 21 (Peters or Henle)	
7	Florentine Mulsant	Chant (3rd movt from Suite pour violon, Op. 50)	Florentine Mulsant: Suite pour violon, Op.50 (Furore Verlag)	
8	Saint-Saëns	Élégie, Op.143	Saint-Saëns: Élégie, Op.143 (Durand)	
9	Tchaikovsky	Canzonetta: Andante (2nd movt from Concerto in D, Op. 35)	Tchaikovsky: Violin Concerto in D, Op. 35 (Peters) or Three Romantic Violin Concertos (G. Schirmer)	
10	Trad. Hebrew	Hatikvah, arr. Andrew	Hatikvah (Hal Leonard)	

	COMPOSER	PIECE / WORK / ARRANGER	PUBLICATION (PUBLISHER)
11	Chaminade	Romanza (No. 2 from <i>Trois morceaux</i> , Op. 31)	Chaminade: Trois morceaux, Op. 31 (Masters Music Publications)
12	Grieg	Allegretto tranquillo (2nd movt from Sonata in G, Op.13)	Grieg: Sonata in G, Op.13 (Peters)
13	John Williams	Remembrances (from Schindler's List) observing printed cadenza	John Williams: Three Pieces from Schindler's List (Wise)
1	L. Boulanger	D'un matin de printemps	Violin Exam Pieces from 2024, Grade 8 (ABRSM)
2	Reena Esmail	Varsha solo	Violin Exam Pieces from 2024, Grade 8 (ABRSM)
3	Drdla	Mazurka No. 2, Op. 23	Violin Exam Pieces from 2024, Grade 8 (ABRSM)
4	Bartók	Buciumeana, Poargă românească and Mărunțel (Nos. 4, 5 and 6 from <i>Romanian Folk Dances</i>), trans. Székely	Bartók: Romanian Folk Dances for Violin (Boosey & Hawkes or Universal)
5	Chen Yi	Fisherman's Song	Chen Yi: Fisherman's Song (Presser)
6	Finzi	Hornpipe rondo (3rd movt from <i>Concerto for Violin</i>)	Finzi: Violin Concerto (Boosey & Hawkes) or The Boosey and Hawkes Violin Anthology (Boosey & Hawkes)
7	G. & I. Gershwin & Heyward	It ain't necessarily so (from <i>Porgy and Bess</i>), trans. Heifetz	Porgy and Bess Selections for Violin (Faber)
8	ten Have	Allegro brillant, Op.19	ten Have: Allegro brillant, Op.19 (Bosworth) or Solos for Young Violinists, Vol. 4 (Alfred)
9	Joby Talbot	November: Eleven (from Once Around the Sun) with repeat SOLO	Joby Talbot: November: Eleven for Violin (Chester)
10	Bacewicz	Polish Caprice SOLO	Bacewicz: Polish Caprice (PWM)
11	Helen Grime	Romance for Violin	Helen Grime: Romance for Violin (Chester)
12	V. Monti	Czardas	V. Monti: Czardas for Violin (Ricordi or Peters)
13	Ravel	Blues-Moderato (2nd movt from <i>Violin Sonata</i> No. 2)	Ravel: Sonate pour Violon (Durand)

Exam requirements continue on page 44

Violin from 2024 Grade 8 Practical Grades

SCALES AND ARPEGGIOS: from memory; for further details (including examples) see pages 15, 16-17 & 18

3.		
	RANGE	REQUIREMENTS
SCALES		
Ab/G#, C, Db/C#, Eb, E majors and minors (minors harmonic <i>and</i> melodic)	3 oct.	separate bows or slurred (7 notes to a bow), at examiner's choice; even notes or long tonic, at candidate's choice
ARPEGGIOS		
АЬ/G#, С, DЬ/С#, ЕЬ, E majors and minors	3 oct.	separate bows <i>or</i> slurred (9 notes to a bow), at examiner's choice; even notes
DOMINANT SEVENTHS (resolving on tonic)		
in the keys of Db, F, Ab and A	3 oct.	separate bows <i>or</i> slurred (4 notes to a bow), at examiner's choice; even notes
DIMINISHED SEVENTHS		
starting on C, Eb and E	2 oct.	separate bows or slurred (4 notes to a bow), at
starting on Ab	3 oct.	examiner's choice; even notes
CHROMATIC SCALES		
starting on C, Eb and E	2 oct.	separate bows or slurred (12 notes to a bow), at
starting on A	3 oct.	examiner's choice; even notes
DOUBLE-STOP SCALES IN PARALLEL		
in octaves, in D major	1 o o+	
in octaves, in G minor (harmonic and melodic)	– 1 oct.	separate bows; even notes or long tonic, at candidate's choice
in sixths, in E♭ major	2 oct.	even notes or long tonic, at candidate's choice
DOUBLE-STOP SCALE IN BROKEN STEPS		
in thirds, in Bb major	2 oct.	see page 16

SIGHT-READING: a short piece of previously unseen music; for further details see pages 22 & 23-24

AURAL TESTS: administered by the examiner from the piano; for further details see pages 45 & 52

Aural test requirements

Included in all Practical Music graded exams*

Listening lies at the heart of all good music-making. Developing aural awareness is fundamental to musical training because having a 'musical ear' impacts on all aspects of musicianship. Singing, both silently in the head and out loud, is one of the best ways to develop the 'musical ear'. It connects the internal imagining of sound, the 'inner ear', with the external creation of it, without the necessity of mechanically having to 'find the note' on an instrument (important though that connection is). By integrating aural activities in imaginative ways in the lesson, preparation for the Aural tests within an exam will be a natural extension of what is already an essential part of the learning experience.

In the exam

Aural tests are an integral part of all Practical Music graded exams.

The tests are given by the examiner from the piano. For any test that requires a sung response, pitch rather than vocal quality is being assessed. The examiner will be happy to adapt to the vocal range of the candidate, whose responses may be sung to any vowel (or consonant followed by a vowel), hummed or whistled (and at a different octave, if appropriate).

The information on pages 46-52 sets out the tasks that candidates will be asked to complete in the exam.

Assessment

Some tests allow for a second attempt or for an additional playing by the examiner, if necessary. The examiner will also be ready to prompt, where helpful, although this may affect the assessment.

Marks are not awarded for each individual test or deducted for mistakes; instead they reflect the candidate's overall response in this component. The marking criteria for the Aural tests are given on page 60.

Supporting publications

For practice purposes, sample Aural tests are published by ABRSM. Examples of the tests for Initial Grade to Grade 8 are given in *Specimen Aural Tests*. More examples for Grades 1 to 8 are given in *Aural Training in Practice*. Purchasing these books is not a requirement.

Deaf or hearing-impaired candidates

Deaf or hearing-impaired candidates may choose alternative tests in place of the standard tests, if requested at the time of booking the exam. Further information, including the syllabus for the alternative tests, is available at www.abrsm.org/specificneeds.

INITIAL GRADE

- A To clap the pulse of a piece played by the examiner. The examiner will start playing the passage, and the candidate should join in as soon as possible, clapping in time.
- **B** To clap as 'echoes' the rhythm of two phrases played by the examiner. The phrases will be two bars long, in three or four time, and consist of a melody line only. The examiner will count in two bars. After the examiner has played each phrase, the candidate should clap back the rhythm as an 'echo' without a pause, keeping in time.
- C To sing as 'echoes' two phrases played by the examiner. The phrases will be one bar long in 4/4 time. They will be in a major key, and within the range of tonic-mediant. First the examiner will play the key-chord and the starting note (the tonic) and then count in two bars. After the examiner has played each phrase, the candidate should sing back the echo without a pause, keeping in time.
- D To answer a question about one feature of a piece played by the examiner. Before playing, the examiner will tell the candidate which feature the question will be about. It will be about dynamics (loud/quiet) or articulation (smooth/detached).

GRADE '

- A To clap the pulse of a piece played by the examiner, and to identify whether it is in two time or three time. The examiner will start playing the passage, and the candidate should join in as soon as possible, clapping in time and giving a louder clap on the strong beats. The examiner will then ask whether the music is in two time or three time. The candidate is *not* required to state the time signature.
- **B** To sing as 'echoes' three phrases played by the examiner. The phrases will be two bars long, in a major key, and within the range of tonic-mediant. First the examiner will play the key-chord and the starting note (the tonic) and then count in two bars. After the examiner has played each phrase, the candidate should sing back the echo without a pause, keeping in time.
- C To identify where a change in pitch occurs during a phrase played by the examiner. The phrase will be two bars long, in a major key, and the change will affect only one of the notes. First the examiner will play the key-chord and the tonic and then count in two bars. The examiner will play the phrase twice, making the change in the second playing, after which the candidate should state whether the change was near the beginning or near the end. If necessary, the examiner will play both versions of the phrase again (although this may affect the assessment).
- **D** To answer questions about two features of a piece played by the examiner. Before playing, the examiner will tell the candidate which two features the questions will be about. The first will be: dynamics (loud/quiet, or sudden/gradual changes); the second will be articulation (smooth/detached).

- A To clap the pulse of a piece played by the examiner, and to identify whether it is in two time or three time. The examiner will start playing the passage, and the candidate should join in as soon as possible, clapping in time and giving a louder clap on the strong beats. The examiner will then ask whether the music is in two time or three time. The candidate is *not* required to state the time signature.
- **B** To sing as 'echoes' three phrases played by the examiner. The phrases will be two bars long, in a major key, and within the range of tonic-dominant. First the examiner will play the keychord and the starting note (the tonic) and then count in two bars. After the examiner has played each phrase, the candidate should sing back the echo without a pause, keeping in time.
- C To identify a change in either pitch or rhythm during a phrase played by the examiner. The phrase will be two bars long, in a major key. First the examiner will play the key-chord and the tonic and then count in two bars. The examiner will play the phrase twice, making the change in the second playing, after which the candidate should identify the change by describing it, or singing/clapping. If necessary, the examiner will play both versions of the phrase again (although this may affect the assessment).
- **D** To answer questions about two features of a piece played by the examiner. Before playing, the examiner will tell the candidate which two features the questions will be about. The first will be *one* of the following: dynamics (loud/quiet, or sudden/gradual changes), articulation (smooth/detached); the second will be tempo (becoming slower/faster, or staying the same).

- A To clap the pulse of a piece played by the examiner, and to identify whether it is in two time, three time or four time. The examiner will start playing the passage, and the candidate should join in as soon as possible, clapping in time and giving a louder clap on the strong beats. The examiner will then ask whether the music is in two time, three time or four time. The candidate is *not* required to state the time signature.
- **B** To sing as 'echoes' three phrases played by the examiner. The phrases will be two bars long, in a major or minor key, and within the range of an octave. First the examiner will play the keychord and the starting note and then count in two bars. After the examiner has played each phrase, the candidate should sing back the echo without a pause, keeping in time.
- C To identify a change in either pitch or rhythm during a phrase played by the examiner. The phrase will be up to four bars long, in a major or minor key. First the examiner will play the key-chord and the tonic and then count in two bars. The examiner will play the phrase twice, making the change in the second playing, after which the candidate should identify the change by describing it, or singing/clapping. If necessary, the examiner will play both versions of the phrase again (although this may affect the assessment).
- **D** To answer questions about two features of a piece played by the examiner. Before playing, the examiner will tell the candidate which two features the questions will be about. The first will be *one* of the following: dynamics (loud/quiet, or sudden/gradual changes), articulation (smooth/detached), tempo (becoming slower/faster, or staying the same); the second will be tonality (major/minor key).

- A To sing or play from memory a melody played twice by the examiner. The melody will be within the range of an octave, in a major or minor key with up to three sharps or flats. First the examiner will play the key-chord and the starting note and then count in two bars. (If the candidate chooses to play, the examiner will also name the key-chord and the starting note, as appropriate for the instrument. This option is only available to instruments pitched in C, Bb, Eb or F.) If necessary, the examiner will play the melody again and allow a second attempt (although this may affect the assessment).
- **B** To sing five notes from score in free time. The candidate may choose to sing from treble or bass clef. The notes will be within the range of a third above and below the tonic in the key of C, F or G major. The test will begin and end on the tonic and will not contain intervals greater than a third. First the examiner will name and play the key-chord and the starting note. If necessary, the examiner will help the candidate by playing and identifying the correct note if any note is sung at the wrong pitch.
- C (i) To answer questions about two features of a piece played by the examiner. Before playing, the examiner will tell the candidate which two features the questions will be about. The first will be *one* of the following: dynamics, articulation, tempo, tonality; the second will be character.
 - (ii) To clap the rhythm of the notes in an extract from the same piece, and to identify whether it is in two time, three time or four time. The examiner will play the extract twice (unharmonised), after which the candidate should clap back the rhythm. The examiner will then ask whether the music is in two time, three time or four time. The candidate is not required to state the time signature.

- A To sing or play from memory a melody played twice by the examiner. The melody will be within the range of an octave, in a major or minor key with up to three sharps or flats. First the examiner will play the key-chord and the starting note and then count in two bars. (If the candidate chooses to play, the examiner will also name the key-chord and the starting note, as appropriate for the instrument. This option is only available to instruments pitched in C, Bb, Eb or F.) If necessary, the examiner will play the melody again and allow a second attempt (although this may affect the assessment).
- **B** To sing six notes from score in free time. The candidate may choose to sing from treble or bass clef. The notes will be within the range of a fifth above and a fourth below the tonic, in a major key with up to two sharps or flats. The test will begin and end on the tonic and will not contain intervals greater than a third, except for the rising fourth from dominant to tonic. First the examiner will name and play the key-chord and the starting note. If necessary, the examiner will help the candidate by playing and identifying the correct note if any note is sung at the wrong pitch.
- **C** (i) To answer questions about two features of a piece played by the examiner. Before playing, the examiner will tell the candidate which two features the questions will be about. The first will be *one* of the following: dynamics, articulation, tempo, tonality, character; the second will be style and period.
 - (ii) To clap the rhythm of the notes in an extract from the same piece, and to identify whether it is in two time, three time or four time. The examiner will play the extract twice (unharmonised), after which the candidate should clap back the rhythm. The examiner will then ask whether the music is in two time, three time or four time. The candidate is not required to state the time signature.

- A To sing or play from memory the *upper* part of a two-part phrase played twice by the examiner. The upper part will be within the range of an octave, in a major or minor key with up to three sharps or flats. First the examiner will play the key-chord and the starting note and then count in two bars. (If the candidate chooses to play, the examiner will also name the key-chord and the starting note, as appropriate for the instrument. This option is only available to instruments pitched in C, Bb, Eb or F.) If necessary, the examiner will play the phrase again and allow a second attempt (although this may affect the assessment).
- B To sing a melody from score, with an accompaniment played by the examiner. The candidate may choose to sing from treble or bass clef. The melody will be within the range of an octave, in a major or minor key with up to three sharps or flats. First the examiner will name and play the key-chord and the starting note and then give the pulse. A brief period of preparation will follow during which the candidate may sing out loud. The examiner will play the key-chord and the starting note again and then count in two bars. If necessary, the examiner will allow a second attempt (although this may affect the assessment).
- C To identify the cadence at the end of a phrase as perfect or imperfect. The phrase will be in a major or minor key and will be played twice by the examiner. The chords forming the cadence will be in root position. Before the first playing, the examiner will play the key-chord.
- **D** (i) To answer questions about two features of a piece played by the examiner. Before playing, the examiner will tell the candidate which two features the questions will be about. The first will be: texture or structure; the second will be *one* of the following: dynamics, articulation, tempo, tonality, character, style and period, texture/structure.
 - (ii) To clap the rhythm of the notes in an extract from the same piece, and to identify whether it is in two time, three time or four time. The examiner will play the extract twice (unharmonised), after which the candidate should clap back the rhythm. The examiner will then ask whether the music is in two time, three time or four time. The candidate is not required to state the time signature.

- A To sing or play from memory the *lower* part of a two-part phrase played twice by the examiner. The lower part will be within the range of an octave, in a major or minor key with up to three sharps or flats. First the examiner will play the key-chord and the starting note and then count in two bars. (If the candidate chooses to play, the examiner will also name the key-chord and the starting note, as appropriate for the instrument. This option is only available to instruments pitched in C, Bb, Eb or F.) If necessary, the examiner will play the phrase again and allow a second attempt (although this may affect the assessment).
- B To sing the *upper* part of a two-part phrase from score, with the lower part played by the examiner. The candidate may choose to sing from treble or bass clef. The upper part will be within the range of an octave, in a major or minor key with up to four sharps or flats. First the examiner will name and play the key-chord and the starting note and then give the pulse. A brief period of preparation will follow during which the candidate may sing out loud. The examiner will play the key-chord and the starting note again and then count in two bars. If necessary, the examiner will allow a second attempt (although this may affect the assessment).
- **C** (i) To identify the cadence at the end of a phrase as perfect, imperfect or interrupted. The phrase will be in a major or minor key and will be played twice by the examiner. The chords forming the cadence will be in root position. Before the first playing, the examiner will play the key-chord.
 - (ii) To identify the two chords forming the above cadence. The chords will be limited to the tonic, subdominant, dominant, dominant seventh or submediant (all in root position). First the examiner will name and play the key-chord, then play the two chords as a pair. The candidate may answer using technical names (tonic, dominant, etc.), chord numbers (I, V, etc.) or letter names (C major, G major, etc.).
 - (iii) To identify whether the modulation at the end of a different passage is to the dominant, subdominant or relative minor. The passage, played once by the examiner, will begin in a major key. First the examiner will name and play the starting key-chord. The candidate may answer using technical names (dominant, subdominant, relative minor) or the letter name of the new key.
- D (i) To answer questions about two features of a piece played by the examiner. Before playing, the examiner will tell the candidate which two of the following features the questions will be about: dynamics, articulation, tempo, tonality, character, style and period, texture, structure.
 - (ii) To clap the rhythm of the notes in an extract from the same piece, and to identify whether it is in two time, three time, four time or 6/8 time. The examiner will play the extract twice (unharmonised), after which the candidate should clap back the rhythm. The examiner will then ask whether the music is in two time, three time, four time or 6/8 time.

- A (i) To sing or play from memory the *lowest* part of a three-part phrase played twice by the examiner. The lowest part will be within the range of an octave, in a major or minor key with up to three sharps or flats. First the examiner will play the key-chord and the starting note and then count in two bars. (If the candidate chooses to play, the examiner will also name the key-chord and the starting note, as appropriate for the instrument. This option is only available to instruments pitched in C, Bb, Eb or F.) If necessary, the examiner will play the phrase again and allow a second attempt (although this may affect the assessment).
 - (ii) To identify the cadence at the end of a continuing phrase as perfect, imperfect, interrupted or plagal. The phrase will be in a major or minor key and will be played twice by the examiner. The chords forming the cadence will be limited to the tonic (root position, first or second inversions), supertonic (root position or first inversion), subdominant (root position), dominant (root position, first or second inversions), dominant seventh (root position) or submediant (root position). Before the first playing, the examiner will play the key-chord.
 - (iii) To identify the three chords (including their positions) forming the above cadential progression. The chords will be limited to the tonic (root position, first or second inversions), supertonic (root position or first inversion), subdominant (root position), dominant (root position, first or second inversions), dominant seventh (root position) or submediant (root position). First the examiner will name and play the key-chord, then play the three chords in sequence, finally playing each chord individually, pausing for the candidate to identify it. The candidate may answer using technical names (tonic, first inversion, etc.), chord numbers (lb, etc.) or letter names (C major in first inversion, etc.).
- B To sing the lower part of a two-part phrase from score, with the upper part played by the examiner. The candidate may choose to sing from treble or bass clef. The lower part will be within the range of an octave, in a major or minor key with up to four sharps or flats. First the examiner will name and play the key-chord and the starting note and then give the pulse. A brief period of preparation will follow during which the candidate may sing out loud. The examiner will play the key-chord and the starting note again and then count in two bars. If necessary, the examiner will allow a second attempt (although this may affect the assessment).
- C To identify whether the modulations at the end of two different passages are to the dominant, subdominant or relative minor/major. The first passage will begin in a major key and the second will begin in a minor key; each passage will be played once by the examiner. Before playing each passage, the examiner will name and play the starting key-chord. The candidate may answer using technical names (dominant*, subdominant, relative minor/major) or the letter name of the new key. (* Minor-key passages may modulate to the dominant major or minor but the candidate is only required to specify 'dominant' in such cases.)
- **D** To describe the characteristic features of a piece played by the examiner. After hearing the piece, the candidate should describe any notable features (such as texture, structure, character, style and period, etc.). The examiner will prompt the candidate with questions only if this becomes necessary.

4. Assessment, marking & infringements

Assessment objectives

The following tables describe the level of knowledge and skills required of candidates taking Practical Grades. They also show the assessment objectives and corresponding marking criteria that examiners use to assess the performances at each level. The full marking criteria used by examiners are available on pages 59–60.

Initial Grade (RQF Entry Level 3)

Assessment objectives	Marking criteria
Learners will:	Learners can:
Demonstrate musical skill, knowledge and understanding through performing repertoire of basic musical and technical demands, demonstrating control across the range of musical ingredients appropriate to simple repertoire and awareness of basic characteristic features and performance conventions.	Perform basic repertoire with: Reliable pitch and intonation Stable rhythm at a suitable tempo Reliable tonal control and awareness Musical shape and detail Communication of character and style
Demonstrate instrumental control and familiarity with prescribed note patterns relevant to the instrument, through playing prescribed technical requirements at basic demand levels.	Perform specified basic technical requirements with: Correct notes and secure continuity Reliable tonal control
Demonstrate notational and listening skills	Respond to simple musical notation with: Overall security of notes, rhythm and continuity
and understanding at basic demand levels through responding to previously unseen music and prescribed aural tests.	Respond to simple piano-based musical stimuli with: Overall accuracy and reliable musical perception

Grades 1 to 3 (RQF Level 1)

Assessment objectives	Marking criteria		
Learners will:	Learners can:		
Demonstrate musical skill, knowledge and understanding through performing repertoire of elementary musical and technical demands, demonstrating control across the range of musical ingredients appropriate to straightforward repertoire and awareness of elementary characteristic features and performance conventions.	Perform elementary repertoire with: Reliable pitch and intonation Stable rhythm at a suitable tempo Reliable tonal control and awareness Musical shape and detail Communication of character and style		
Demonstrate instrumental control and familiarity with prescribed note patterns relevant to the instrument, through playing prescribed technical requirements at elementary demand levels.	Perform specified elementary technical requirements with: Correct notes and secure continuity Reliable tonal control		
Demonstrate notational and listening skills and understanding at elementary demand	Respond to straightforward musical notation with: Overall security of notes, rhythm and continuity		
levels through responding to previously unseen music and prescribed aural tests.	Respond to straightforward piano-based musical stimuli with: Overall accuracy and reliable musical perception		

Grades 4 & 5 (RQF Level 2)

Assessment objectives	Marking criteria	
Learners will:	Learners can:	
Demonstrate musical skill, knowledge and understanding through performing repertoire of intermediate musical and technical demands, demonstrating control across the range of musical ingredients appropriate to moderately complex repertoire and awareness of comprehensive characteristic features and performance conventions.	Perform intermediate repertoire with: Reliable pitch and intonation Stable rhythm at a suitable tempo Reliable tonal control and awareness Musical shape and detail Communication of character and style	
Demonstrate instrumental control and familiarity with prescribed note patterns relevant to the instrument, through playing prescribed technical requirements at intermediate demand levels.	Perform specified intermediate technical requirements with: Correct notes and secure continuity Reliable tonal control	
Demonstrate notational and listening skills and understanding at intermediate demand	Respond to moderately complex musical notation with: Overall security of notes, rhythm and continuity	
levels through responding to previously unseen music and prescribed aural tests.	Respond to moderately complex piano-based musical stimuli with: Overall accuracy and reliable musical perception	

Grades 6 to 8 (RQF Level 3)

Assessment objectives	Marking criteria
Learners will:	Learners can:
Demonstrate musical skill, knowledge and understanding through performing repertoire of advanced musical and technical demands, demonstrating control across the range of musical ingredients appropriate to complex repertoire and awareness of sophisticated characteristic features and performance conventions.	Perform advanced repertoire with: Reliable pitch and intonation Stable rhythm at a suitable tempo Reliable tonal control and awareness Musical shape and detail Communication of character and style
Demonstrate instrumental control and familiarity with prescribed note patterns relevant to the instrument, through playing prescribed technical requirements at advanced demand levels.	Perform specified advanced technical requirements with: • Correct notes and secure continuity • Reliable tonal control
Demonstrate notational and listening skills	Respond to complex musical notation with: • Overall security of notes, rhythm and continuity
and understanding at advanced demand levels through responding to previously unseen music and prescribed aural tests.	Respond to complex piano-based musical stimuli with: • Overall accuracy and reliable musical perception

Mark allocation

Marks are allocated for each component of Practical Grades for Bowed Strings, as shown in the table below:

Exam component	Maximum marks	% of total mark
Piece 1	30	20%
Piece 2	30	20%
Piece 3	30	20%
Scales and arpeggios	21	14%
Sight-reading	21	14%
Aural tests	18	12%
Total	150	100%

Result categories

The result categories for Practical Grades are set as follows. A Pass in each component of the exam is not required to pass overall.

Result category	Mark band
Distinction	130-150
Merit	120-129
Pass	100-119
Below Pass	50-99

Synoptic assessment

Synoptic assessment is a form of assessment that requires candidates to demonstrate that they can identify and effectively use a selection of skills, techniques, concepts and knowledge to carry out a key task. Practical Grades allow candidates to demonstrate their ability to draw together different skills, knowledge and understanding – theory, notation, instrument control, listening skills, creative interpretation – and apply these across the individual components of the exam.

Awarding

An examiner's assessment of a piece or any other component will be based on the performance given at that time towards the qualification for which the candidate has been entered. Prior performances of the same pieces or other components will not be taken into account for the qualification, nor will marking appeals be accepted on that basis. The transfer of marks, at any grade, between Practical Grades and Performance Grades is not permitted.

Infringements

It is important that candidates, and those preparing them for exams, read and follow the exam requirements as set out in the relevant Practical Grades syllabus (see Section 3). If the exam requirements are not met in any way, this could lead to a warning, mark deduction or disqualification, at ABRSM's discretion. Examples of infringements include:

- Presenting repertoire not set on the syllabus for the grade.
- Presenting syllabus-listed repertoire, but not as specified (e.g. incorrect number of movements, wrong combination of pieces/songs from lists).
- For instruments, playing the scale requirements from notation.
- For Singing and Singing for Musical Theatre, presenting an unaccompanied song that is too short or too long.

The above list is not exhaustive.

Action is typically taken as follows:

- Warnings, in the form of written correspondence, are applied to minor infringements (e.g. two
 pieces/songs from the same list). Repeat cases in subsequent exams may result in more severe
 action being taken.
- Mark deductions from a component of the exam are applied to more serious cases (e.g.
 presenting a piece/song that is not set on the syllabus) and may range from three marks to the
 full marks available for the component.
- Disqualification is applied to cases where requirements are not fulfilled in a fundamental way (e.g. none of the pieces/songs performed have been selected from the ABRSM repertoire lists for the grade).

Examiners report infringements to ABRSM who investigate and decide what action is to be taken. It should be noted that infringements identified in exams may delay the release of the exam result.

ABRSM's decision on any infringement is final. Prior acceptance of an infringement without penalty does not set a precedent and appeals will not be accepted on this basis.

Marking criteria

The tables on pages 59–60 show the marking criteria used by examiners for Practical Grades in Bowed Strings. Examiners mark up or down from the pass mark for each component by balancing the extent to which the qualities and skills listed in the criteria (broadly categorised by pitch, time, tone, shape and performance) are demonstrated and contribute towards the overall musical outcome

Marking criteria

Grades Initial to 8	Pieces Pitch	Time	Tone	Shape	Performance
Distinction 27-30	 Highly accurate notes and intonation 	 Fluent, with flexibility where appropriate Rhythmic character well conveyed 	Well projectedSensitive use of tonal qualities	 Expressive, idiomatic musical shaping and detail 	Assured Fully committed Vivid communication of character and style
Merit 24-26	 Largely accurate notes and intonation 	Sustained, effective tempoGood sense of rhythm	Mainly controlled and consistentGood tonal awareness	 Clear musical shaping, well-realised detail 	PositiveCarrying musical convictionCharacter and style communicated
Pass 20-23	 Generally correct notes Sufficiently reliable intonation to maintain tonality 	Suitable tempoGenerally stable pulseOverall rhythmic accuracy	Generally reliableAdequate tonal awareness	 Some realisation of musical shape and/or detail 	 Generally secure, prompt recovery from slips Some musical involvement
Below Pass 17-19	 Frequent note errors Insufficiently reliable intonation to maintain tonality 	Unsuitable and/or uncontrolled tempoIrregular pulseInaccurate rhythm	Uneven and/or unreliableInadequate tonal awareness	 Musical shape and detail insufficiently conveyed 	 Insecure, inadequate recovery from slips Insufficient musical involvement
13-16	 Largely inaccurate notes and/or intonation 	 Erratic tempo and/or pulse 	 Serious lack of tonal control 	 Musical shape and detail largely unrealised 	Lacking continuityNo musical involvement
10-12	Highly inaccurate notes and/or intonation	 Incoherent tempo and/or pulse 	No tonal control	No shape or detail	Unable to continue for more than a short section
0	No work offered	No work offered	No work offered	No work offered	No work offered

Grades Initial to 8	Scales and arpeggios	Sight-reading	Grades Initial to 8	Aural tests
Distinction 19-21	 Highly accurate notes/pitch Fluent and rhythmic Musically shaped Confident response 	 Fluent, rhythmically accurate Accurate notes/pitch/key Musical detail realised Confident presentation 	Distinction 17-18	Accurate throughoutMusically perceptiveConfident response
Merit 17-18	Largely accurate notes/pitchMostly regular flowMainly even toneSecure response	 Adequate tempo, usually steady pulse Mainly correct rhythm Largely correct notes/pitch/key Largely secure presentation 	Merit 15-16	Strengths significantly outweigh weaknessesMusically awareSecure response
Pass 14-16	 Generally correct notes/pitch, despite errors Continuity generally maintained Generally reliable tone Cautious response 	 Continuity generally maintained Note values mostly realised Pitch outlines in place, despite errors Cautious presentation 	Pass 12-14	Strengths just outweigh weaknessesCautious response
Below Pass 11-13	 Frequent errors in notes and/or pitch Lacking continuity and/or some items incomplete Unreliable tone Uncertain response and/or some items not attempted 	 Lacking overall continuity Incorrect note values Very approximate notes/pitch/key Insecure presentation 	Below Pass 9-11	Weaknesses outweigh strengthsUncertain response
7-10	 Very approximate notes and/or pitch Sporadic and/or frequently incomplete Serious lack of tonal control Very uncertain response and/or several items not attempted 	No continuity or incompleteNote values unrealisedPitch outlines absentVery uncertain presentation	6-8	Inaccuracy throughoutVague response
0	No work offered	No work offered	0	No work offered

5. After the exam

Results

All candidates receive a copy of their mark form; successful candidates also receive a certificate that shows the qualification title as well as the subject and level that they have been examined in. We aim to release results for Practical Grades in line with the schedules on our website at www. abrsm.org/results; however, some results may take longer. Examiners will not issue or discuss a candidate's result; the mark form (and certificate for successful candidates) will be issued by ABRSM after the exam. Unless otherwise requested at the time of booking, mark forms and certificates are issued to the applicant, whose responsibility it is to pass them on to candidates.

Appeals and feedback

Appeals

If a candidate has received an unexpected exam result, this can be appealed by requesting a Results Review. This process allows us to revisit the marks awarded by an examiner and, subject to the outcome of the review, may result in a mark amendment.

Feedback

In addition to a Results Review, we also welcome feedback about other matters, such as the overall exam experience or the mark form. All feedback is logged and plays a valuable part in our commitment to continuous improvement and quality assurance procedures.

For further information on our processes and deadlines for appealing a result, or submitting feedback, please visit www.abrsm.org/send-exam-feedback.

6. Other assessments

ABRSM's other assessments for bowed strings are Music Medals, Prep Test, Performance Grades, Performance Assessment, Ensembles and diplomas. Full information is available at www.abrsm. org/exams.

Bowed Strings Prep Test

ABRSM's Prep Test, presented in a relaxed and encouraging way, is an ideal introduction to the exam experience. It gives learners a goal to work towards and a certificate awarded on the day – something to be really proud of.

The Prep Test is designed to encourage the development of good musical and technical foundations. It covers many of the elements beginners will be working on at this early stage, including pitch, time, tone, performance and musical perception.

Content

The Prep Test has four sections - Tunes, two Pieces, and Listening Games. See page 63.

Instruments

The Prep Test for bowed strings is available for Violin and Cello, (see page 63 for information about availability for Viola and Double Bass).

Books

All the books mentioned on page 63 are published by ABRSM and are available from music retailers as well as online, including at the ABRSM music shop: www.abrsm.org/shop.

Assessment

Immediate feedback is given at the end of the Prep Test in the form of positive comments and suggestions written on the certificate, which is handed to the candidate by the examiner. There is no pass or fail, and no marks are awarded. The examiner's comments will cover some of the following:

- Sense of pitch
- Sense of rhythm

- Control of tone
- Listening skills and awareness

Learners who would prefer to take a marked assessment may wish to consider the Initial Grade.

Other information

- The Prep Test takes about 10 minutes.
- ABRSM Public Venues provide a music stand and the examiner will be happy to help adjust the
 height or position of the stand. A chair or stool will be provided for cello candidates. Double
 bass candidates should provide their own stool if required.
- The teacher or accompanist may help tune the candidate's instrument before the Prep Test begins (examiners are unable to help with tuning).
- The Tunes should be performed from memory, but the two Pieces can be played from the music.
 If either of the Pieces is played from memory, candidates should bring a copy of the music for the examiner.

- The examiner will be happy to play any piano accompaniments, in which case candidates should bring the music with them. Alternatively, candidates can bring their own accompanist if they prefer.
- Generally, there will be one examiner; however a second examiner may be present for training and quality assurance purposes.
- Details of dates, locations, fees and how to book a Prep Test are available online at www.abrsm. org/exambooking.
- ABRSM recognises that many learners start their musical journey by using an instrument specially adapted for younger/smaller players. We welcome the use of these instruments in the Prep Test in accordance with the details set out in our Adapted Instruments Policy, available at www.abrsm.org/policies.
- Availability for other bowed strings instruments: The Prep Test is also available for Viola and Double Bass. The assessment and overall structure of the test is the same, but some of the content differs. Candidates prepare short exercises, a specific solo set piece (there is a choice of piece, in first or half position, for Double Bass), an accompanied own-choice piece, and respond to three simple aural tests. The exercises, set piece and examples of the aural tests are in the *Prep Test* book for each instrument. The books are no longer in print; for up-to-date information on how to obtain copies, see www.abrsm.org/syllabusclarifications.

Requirements	Publication (as applicable)	
Tunes: three short exercises played from memory		
the Tunes are in:	Violin Prep Test Cello Prep Test	
First Piece: solo or accompanied		
any one of the set pieces from: or	the relevant Prep Test book	
any one piece from:	Party Time! for Violin (Michael Rose)	
	Party Time! for Cello (Alan Bullard)	
Second Piece: accompanied		
own-choice accompanied piece (c.16-24 bars)	any publication (or an unpublished piece)	
Listening Games*: four listening games		
a) Clapping the beat		
b) Echoesc) Finding the notesd) What can you hear?	examples are provided in the relevant Prep Test book	

^{*} For deaf or hearing-impaired candidates, further information is available at www.abrsm.org/specificneeds

Performance Grades

ABRSM Performance Grades allow learners to focus on and showcase their performance skills. They are available from Grade 1 to Grade 8, and in some subjects from Initial Grade. Candidates may be entered for any grade at any age and do not need to have taken any earlier grade(s) in the same subject. Full information, including the qualification specification, is available at www. abrsm.org/performancegrades.

About Performance Grades

Each Performance Grade has been carefully designed to assess synoptically the underpinning knowledge and understanding required for music performance. These creative skills are presented through the technical control of an instrument, interpretation of repertoire, and the delivery and successful communication of a selected sustained programme of repertoire music. Collectively, these skills enable candidates to progress to higher grades and other qualifications in the creative arts sector.

The exams are made up of five components:

- four Pieces/Songs three selected by candidates from set lists and one that is their own choice
- an assessment of the performance as a whole

Marks for each component are equally weighted and are awarded to each component individually.

The exams are currently offered as digital assessments only. Candidates' performances are video recorded in one continuous take and submitted to ABRSM for assessment. The candidate/Applicant is responsible for organising a suitable venue and any equipment needed to run the exam.

Those entering for a Grade 6, 7 or 8 Performance Grades exam must first have passed ABRSM Grade 5 (or above) in Music Theory, Practical Musicianship or a Practical Grades solo Jazz instrument; for full details, including a list of accepted alternatives, see www.abrsm.org/prerequisite.

Music Theory

ABRSM Music Theory exams are available for Grades 1 to 8. Candidates may be entered for any grade at any age and do not need to have taken any earlier grade(s). Further information is available at www.abrsm.org/theory and the qualification specification (including the full syllabus) is available at www.abrsm.org/specifications.

About Music Theory

Developing musical literacy forms a key part of a rounded education for performers, composers and listeners of all kinds. Understanding how written symbols relate to the elements of music, and having the skills to interpret and translate them into sounds, empowers us to communicate and experience music in a meaningful way.

ABRSM's Music Theory grades give learners:

- a knowledge of the notation of western music, including commonly used signs and terminology
- an understanding of fundamental musical elements such as intervals, keys, scales and chords
- an ability to apply theoretical knowledge and understanding to score analysis
- skills in harmonic completion of extracts and melody writing (at Grades 6 to 8).

Candidates are assessed on their ability to identify, use and manipulate musical symbols, to study extracts and to answer questions about the elements of music according to the parameters detailed in the full syllabus at www.abrsm.org/theory.

The exams are available as online assessments at Grades 1 to 5 and paper-based assessments at Grades 6 to 8.

Grade 5 as a prerequisite

We believe that a thorough understanding of the elements of music is essential for a full and satisfying performance at the higher grades.

It is therefore an ABRSM requirement that candidates must provide evidence of a pass at ABRSM Grade 5 or above in Music Theory, Practical Musicianship or a Practical Grades solo Jazz instrument before they can enter for a Grade 6, 7 or 8 Practical Grades or Performance Grades exam.

Practical Musicianship

ABRSM Practical Musicianship exams are available for Grades 1 to 8 and are open to singers and instrumentalists. Candidates may be entered for any grade at any age and do not need to have taken any earlier grade(s). The full syllabus is available at www.abrsm.org/practicalmusicianship.

About Practical Musicianship

Musicianship is a broad concept that covers a complex range of musical abilities. For the purposes of this syllabus, it is loosely defined as the ability to 'think in sound'. This occurs when a musician is able to produce music which they perceive internally and in the imagination, whether through playing by ear, singing, reading from notation, or through improvisation.

ABRSM's Practical Musicianship grades encourage learners to develop their ability to 'think in sound' and perform spontaneously. While Practical Grades and Performance Grades focus on aspects of performance and/or supporting tests that are prepared in detail in advance, here the playing (or singing) is in response to immediate challenges and stimuli, presented both aurally and via notation.

The exams also cover the following key skills:

- the ability to internalise music and to reproduce it
- interpreting written music with a minimum of preparation
- exploring the possibilities inherent in a short motif
- the ability to detect differences between what is heard and what is written.

In developing their musicianship skills, learners will be gaining the understanding as well as the expressive and interpretative skills needed to master the musical language of the repertoire they are learning.

Grade 5 as a prerequisite

We believe that a thorough understanding of the elements of music is essential for a full and satisfying performance at the higher grades.

It is therefore an ABRSM requirement that candidates must provide evidence of a pass at ABRSM Grade 5 or above in Practical Musicianship, Music Theory or a Practical Grades solo Jazz instrument before they can enter for a Grade 6, 7 or 8 Practical Grades or Performance Grades exam.

ARSM

The ARSM diploma is available to instrumentalists and singers of any age. It is the first of our diploma qualifications and provides musicians with an opportunity to develop their performance technique and interpretative skills, while focusing on programme building and extending their repertoire.

Key features

- Candidates present a balanced and varied programme, as follows:
 - the programme lasts 30 minutes
 - at least 20 minutes of the music is chosen from the repertoire list
 - the remaining programme time may be made up of own-choice repertoire, of Grade 8 standard or above
- There are no additional supporting tests or other requirements
- There are two assessment methods available:
 - face-to-face held at the same venues and during the same time periods as ABRSM's Practical Grades
 - digital a video recorded performance submitted to ABRSM for assessment
- ARSM is a letter-bearing qualification. Candidates awarded the diploma can use the letters ARSM
 (Associate of the Royal Schools of Music) after their name.

Those entering for an ARSM diploma must first have passed ABRSM Grade 8 (or a listed alternative). Full details of the exam and entry requirements are available in the qualification specification at www.abrsm.org/arsmdiploma.

We update our syllabuses from time to time. Advance notice of any changes will be given at www.abrsm.org/syllabusupdates. Please refer to the website for the most recent version of the ARSM syllabus.

DipABRSM, LRSM, FRSM (Music Performance)

These diplomas are available to instrumentalists and singers of any age. Through a combination of live and written components, candidates demonstrate their performance, communication and research skills, as well as their musical knowledge and understanding. Each diploma serves as a stepping stone to the next level.

Key features

- Candidates:
 - present a recital programme
 - submit programme notes (DipABRSM & LRSM) or a written submission (FRSM)
 - undertake a viva voce, with questions covering the recital, programme notes/written submission as well as other aspects of performance
 - perform a short piece of unaccompanied and previously unseen music after five minutes' preparation time (quick study)
- These diploma exams take place at specific venues and times of the year
- Each diploma is a letter-bearing qualification. Candidates awarded a diploma can use the letters DipABRSM (Diploma of the Associated Board of the Royal Schools of Music), LRSM (Licentiate of the Royal Schools of Music) or FRSM (Fellowship of the Royal Schools of Music) after their name as appropriate.

Those entering for one of these diplomas must fulfil a specific ABRSM prerequisite (or a listed alternative). Full details of the exam and entry requirements are available at www.abrsm.org/diplomas and the qualification specification is available at www.abrsm.org/specifications.

We update our syllabuses from time to time. Advance notice of any changes will be given at www.abrsm.org/syllabusupdates. Please refer to the website for the most recent versions of the diploma syllabuses.

Further diploma exams

DipABRSM, LRSM and FRSM diplomas are also available for Instrumental/Vocal Teaching and Music Direction. Full details are available at www.abrsm.org/diplomas.

We are currently reviewing the diploma exams we offer and changes may be made during the lifetime of this specification. Please refer to www.abrsm.org/diplomas for up-to-date information.



Exam programme & running order

Name:			
Subject:			Grade:
What w	ould you lik	e to start your exam with?	
		s of the items you are performing in nes for an enjoyable and successfu	n your exam in the order you are presenting them and hand this slip to the l exam!
Year of	syllabus: _		
List*	Number	Composer	Title
Singers	only: unacc	ompanied traditional song:	
Percuss	ion (Combi	ned) only: technical requirements o	on.

^{*} Leave blank for Snare Drum, Timpani and Tuned Percussion